

# Mission

The Vanderlyn community is dedicated to the pursuit of excellence in academics and behavior; united we contribute to a positive and challenging educational environment which inspires life-long learning, international thinking, and productive citizenship.

# Vision

To inspire our community of learners to achieve educational excellence. Our mission is to ensure student success, leading to higher education, work, and life-long learning.

# **School Leadership**

Principal Mr. Robert Clayton

Assistant Principal Mr. Griffin Nichols

Vanderlyn Elementary School 1877 Vanderlyn Drive Dunwoody, GA 30338 (678) 874-9002 www.vanderlynes.dekalb.k12.ga.us



# Academic Highlights

- COGNIA STEM Recertification
- 2023-2024 GaDOE Social Studies \$2,000 grant awardee
- PBL/STEM School
- Accountability System

# **Priority Areas and Improvement Strategies**

- English Language Learners
  - Implement Orton Gillingham instructional strategies for ELL learners
  - Implement the Sheltered Instruction Observation Protocol (SIOP) Model
  - Identify students in need of ELL services and support in a timely manner
- English Language Arts and Literacy
  - Implement Orton Gillingham Strategies for all Students in grades K-2
  - Rigorous learning activities focused on literacy and reading comprehension
  - Bi-monthly Collaborative Planning

# **School Performance**

### GADOE College and Career Ready Performance Index (CCRPI) Scores

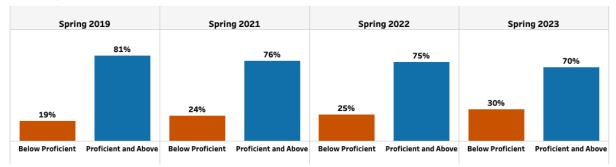
CCRPI scores were not available in 2020 and 2021

CCRPI COMPONENTS	2023	2022	2019	2018					
CONTENT MASTERY	100.0	98.9	98.4	98.5					
ENGLISH LANGUAGE ARTS	100.00+	100.00+	100.00+	100.00+					
MATHEMATICS	100.00+	100.00+	100.00+	100.00+					
SCIENCE	100.00+	91.81	91.46	89.06					
SOCIAL STUDIES	N/A	N/A	95.46	98.57					
PROGRESS	94.0	N/A	97.8	92.0					
ENGLISH LANGUAGE ARTS	87.15	N/A	95.09	85.71					
MATHEMATICS	99.55	N/A	100.00+	96.41					
ENGLISH LEARNERS	100.00+	100.00+	100.00+	100.00+					
CLOSING GAPS	95.8	N/A	100.0	97.2					
READINESS	93.7	90.9	94.0	93.4					
GRADE LEVEL READING/LITERACY	94.86	81.95	87.64	83.62					
STUDENT ATTENDANCE	86.38	N/A	94.31	96.66					
BEYOND THE CORE	100.00	99.77	100.00	100.00					

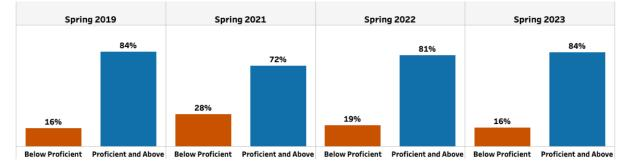
VANDERLYN ELEMENTARY SCHOOL

Milestones End-of-Grade (EOG)

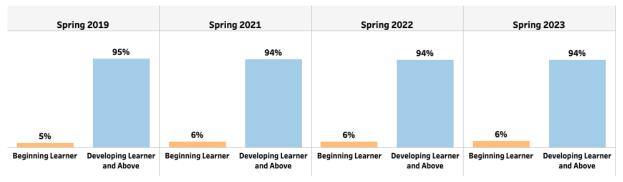
### English / Language Arts



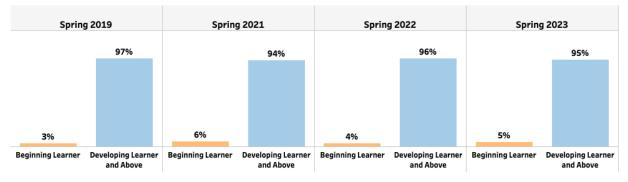
### Mathematics



### English / Language Arts

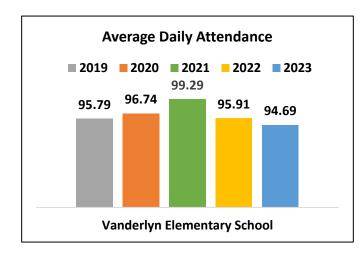


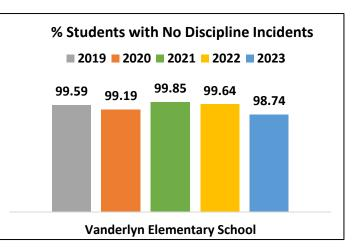
### Mathematics



🖇 678.874.9002 🛛 🖗 1877 Vanderlyn Drive, Dunwoody, GA 30338 🌐 vanderlynes.dekalb.k12.ga.us

Prepared by the Department of Research, Data, and Evaluation www.dekalbschoolsga.org/research-data-evaluation •





Vanderlyn Elementary School 🔻			Student Demographic Summary			Active Students as of the Last Day of School	
	All Students	Black	Hispanic	White	Asian/Pacific Islander	Multi-Racial	Native American, Alaskan Native
2023	401	26	35	290	248	12	TFS
2022	448	25	39	314	275	12	TFS
2021	502	35	30	218	206	TFS	TFS
2020	674	34	33	219	146	15	TFS
2019	613	25	32	213	109	22	TFS

TFS – Too Few Students (Less than 10)

🖇 678.874.9002 🛛 🖗 1877 Vanderlyn Drive, Dunwoody, GA 30338 🌐 vanderlynes.dekalb.k12.ga.us