

Mission

To ensure a quality education so our scholars will become contributing citizens to society and lifelong learners.

Vision

To provide a rigorous and supportive academic program, a safe and secure learning environment, and a highly skilled and caring staff in partnerships with stakeholders which will prepare our students to thrive at the next level of their academic journey.

School Leadership

Principal
Ms. Camille Blakely

Assistant Principal
Mrs. Candace Wade-Blaise

Redan Elementary School 1914 S. Stone Mountain Road Lithonia, GA 30058 (678) 676-3502



Academic Highlights

- 2021 Family Friendly School Award
- GaDOE Mathematics \$4,000 grant awardee
- From 2018 to 2023, the Content Mastery score increased by 10.7 points
- For 2023, Content Mastery Readiness, Progress, and Closing Gap scores increase by more than 13%

Priority Areas and Improvement Strategies

- Mathematics
 - Concrete Representation Abstract (CRA) Implementation
 - Three-Read Protocol
 - Polya's Problem Solving/UPS Strategies
- English Language Arts/Literacy
 - Reader's Workshop
 - Writer's Workshop
 - Phonics Instruction
- School Culture and Climate
 - Parent Engagement Initiative
 - Attendance Strategies
 - Culturally Responsive Student Engagement through PBIS Strategy Implementation

School Performance

GADOE College and Career Ready Performance Index (CCRPI) Scores

CCRPI scores were not available in 2020 and 2021

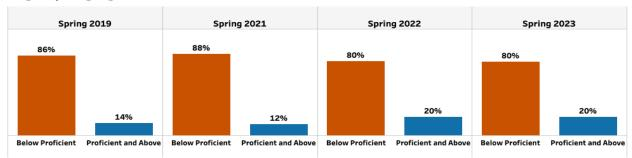
CCRPI COMPONENTS	2023	2022	2019	2018
CONTENT MASTERY	40.7	36.0	36.3	30.0
ENGLISH LANGUAGE ARTS	40.80	38.62	38.11	28.28
MATHEMATICS	42.40	31.12	37.51	37.91
SCIENCE	34.73	42.60	36.37	25.01
SOCIAL STUDIES	N/A	N/A	27.28	16.34
PROGRESS	91.8	N/A	69.5	67.2
ENGLISH LANGUAGE ARTS	94.85	N/A	76.89	66.89
MATHEMATICS	88.81	N/A	62.08	67.55
ENGLISH LEARNERS	TFS	TFS	TFS	TFS
CLOSING GAPS	90.9	N/A	85.7	35.7
READINESS	71.7	62.7	68.0	65.6
GRADE LEVEL READING/LITERACY	49.77	27.73	22.75	18.88
STUDENT ATTENDANCE	65.40	N/A	81.44	78.10
BEYOND THE CORE	100.00	97.62	99.82	99.82

TFS - Too Few Students (Less than 10)

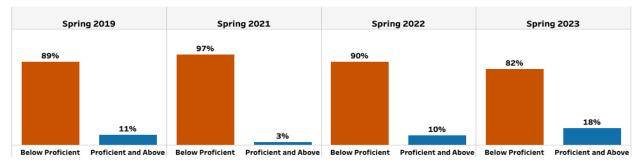
REDAN ELEMENTARY SCHOOL .

Milestones End-of-Grade (EOG)

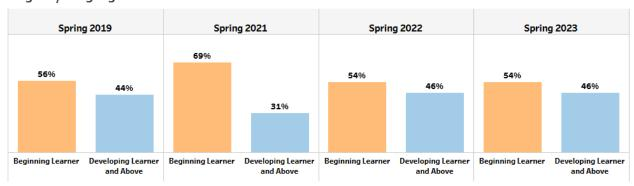
English / Language Arts



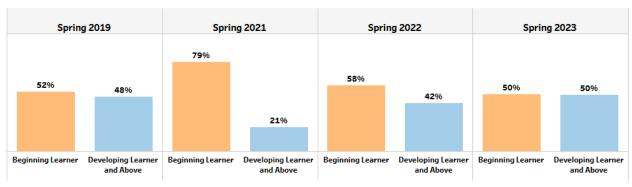
Mathematics

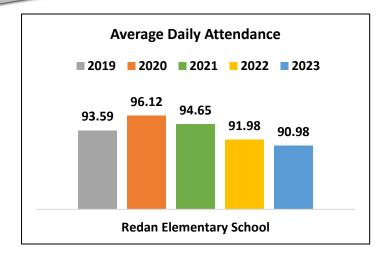


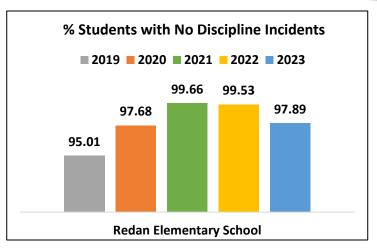
English / Language Arts



Mathematics







Redan Elementary School • Student Demographic Summary					Active Students as of the Last Day of School		
	All Students	Black	Hispanic	White	Asian/Pacific Islander	Multi-Racial	Native American Alaskan Native
2023	517	529	22	TFS	1	TFS	TFS
2022	527	558	23	TFS	1	TFS	TFS
2021	542	498	25	TFS	3	TFS	TFS
2020	595	474	28	TFS	5	12	TFS
2019	566	457	32	TFS	6	13	TFS

TFS - Too Few Students (Less than 10)