

## Mission

To educate, equip and empower students to compete in the 21st Century.

## Vision

To create an environment in which students strive to reach their maximum potential.

# **School Leadership**

Principal Dr. Tuqwan Taylor

Assistant Principals
Dr. Cathy Dorsey
Mrs. Karen Stancil
Mrs. Tamika Hardaway

Ronald E. McNair Middle School 2190 Wallingford Drive Decatur, GA 30032 (678) 874-5108

www.mcnairms.dekalb.k12.ga.us/



# **Academic Highlights**

- With certified STEM Academy
- 2023-2024 GaDOE Mathematics \$3,999 grant awardee
- 2021-2022 Metro RESA Mental Health Awareness Training \$5,000 grant awardee
- 2019 GaDOE Recognized PBIS School
- National BETA Club

# **Priority Areas and Improvement Strategies**

- Mathematics
  - Polya's Problem Solving
- English Language Arts
  - Close Reading
- School Climate
  - PBIS

## **School Performance**

### **GADOE College and Career Ready Performance Index (CCRPI) Scores**

CCRPI scores were not available in 2020 and 2021

CCRPI COMPONENTS	2023	2022	2019	2018
CONTENT MASTERY	28.4	26.6	29.2	26.7
ENGLISH LANGUAGE ARTS	34.38	31.55	32.36	25.93
MATHEMATICS	30.96	25.25	25.92	24.79
SCIENCE	16.74	25.24	20.67	22.55
SOCIAL STUDIES	14.27	17.54	37.93	38.60
PROGRESS	84.3	N/A	76.5	74.2
ENGLISH LANGUAGE ARTS	83.09	N/A	82.63	73.73
MATHEMATICS	83.42	N/A	70.41	74.74
ENGLISH LEARNERS	94.12	TFS	TFS	TFS
CLOSING GAPS	85.0	N/A	37.5	37.5
READINESS	65.1	64.2	74.3	66.2
GRADE LEVEL READING/LITERACY	44.61	28.31	30.98	23.39
STUDENT ATTENDANCE	50.77	N/A	91.80	75.64
BEYOND THE CORE	100.00	100.00	100.00	99.69

TFS - Too Few Students (Less than 10)

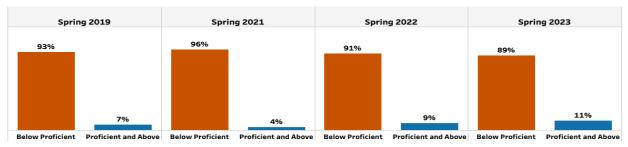
MCNAIR MIDDLE SCHOOL ▼

### Milestones End-of-Grade (EOG)

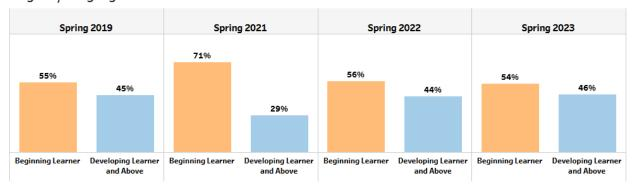
#### English / Language Arts



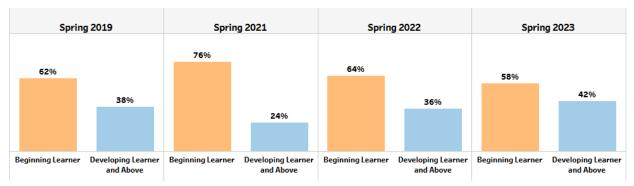
#### Mathematics



#### English / Language Arts



#### Mathematics







MCNAIR MIDDLE SCHOOL

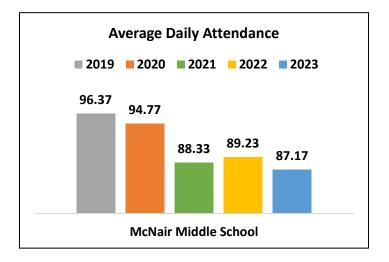
## Milestones End-of-Course (EOC) Winter and Spring

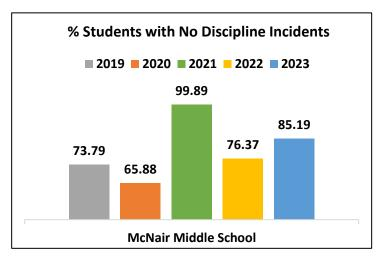
### Mathematics (Algebra I & Coordinate Algebra)



#### Mathematics (Algebra I & Coordinate Algebra)











McNair Middle School • Student Demographic Summary					Active Students as of the Last Day of School		
	All Students	Black	Hispanic	White	Asian/Pacific Islander	Multi-Racial	Native American/ Alaskan Native
2023	821	651	17	TFS	4	TFS	TFS
2022	901	748	24	TFS	1	TFS	TFS
2021	857	806	35	TFS	2	TFS	TFS
2020	787	847	36	TFS	2	11	TFS
2019	690	745	51	TFS	3	13	TFS

TFS – Too Few Students (Less than 10)



