

Mission

To maximize student potential in a positive, student-centered learning environment with an emphasis on, and integration of Science, Technology, Engineering and Mathematics.

Vision

To empower and equip students to become lifelong learners, problem solvers, and global citizens.

School Leadership

Principal
Ms. Corey Hartman

Assistant Principal Dr. Tanika L. Henry

Laurel Ridge Elementary School
1215 Balsam Drive
Decatur, GA 30033
(678) 874-6902
www.laurelridgees.dekalb.k12.ga.us



Academic Highlights

- 2023 Title 1 Distinguished School
- 2023 Title 1 Reward School
- Cognia Accredited STEM School
- Increased Community Partnerships and Programs

Priority Areas and Improvement Strategies

- Literacy
 - Science of Reading
- Numeracy
 - Standards Based Instruction in Mathematics
- > School Climate
 - Improved Overall School Climate

School Performance

GADOE College and Career Ready Performance Index (CCRPI) Scores

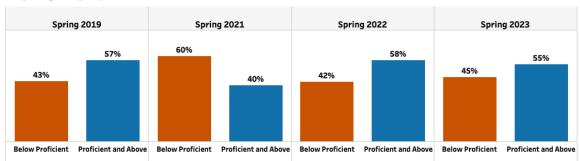
CCRPI scores were not available in 2020 and 2021

CCRPI COMPONENTS	2023	2022	2019	2018
CONTENT MASTERY	79.3	80.4	85.1	83.0
ENGLISH LANGUAGE ARTS	79.82	81.03	84.20	81.83
MATHEMATICS	77.65	78.93	87.51	83.34
SCIENCE	82.16	82.26	84.75	83.34
SOCIAL STUDIES	N/A	N/A	80.70	85.01
PROGRESS	94.5	N/A	94.8	86.6
ENGLISH LANGUAGE ARTS	98.47	N/A	93.70	98.17
MATHEMATICS	90.72	N/A	94.83	72.03
ENGLISH LEARNERS	93.43	97.06	100.00+	100.00+
CLOSING GAPS	25.0	N/A	59.1	75.0
READINESS	84.7	83.7	85.6	85.9
GRADE LEVEL READING/LITERACY	77.64	67.95	64.73	64.58
STUDENT ATTENDANCE	76.34	N/A	92.07	93.17
BEYOND THE CORE	100.00	99.45	100.00	100.00

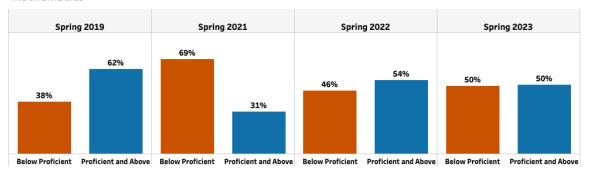
LAUREL RIDGE ELEMENTARY SCHOOL

Milestones End-of-Grade (EOG)

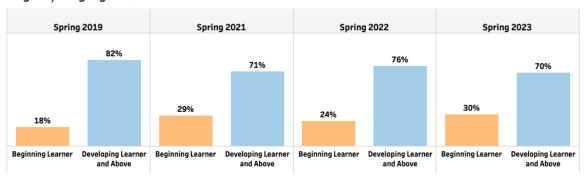
English / Language Arts



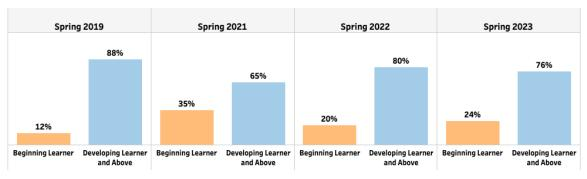
Mathematics

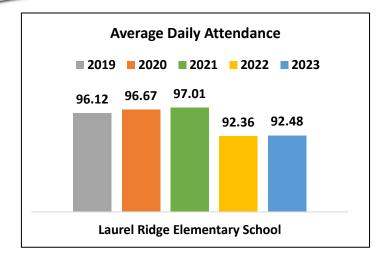


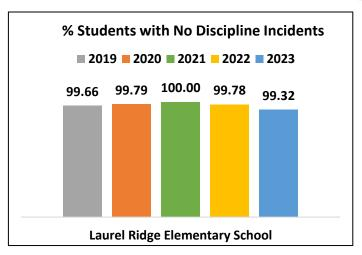
English / Language Arts



Mathematics







Laurel Ridge Elementary Sc ▼			Student Demographic Summary			Active Students as of the Last Day of School	
	All Students	Black	Hispanic	White	Asian/Pacific Islander	Multi-Racial	Native American/ Alaskan Native
2023	414	98	92	271	49	39	TFS
2022	407	80	83	192	48	35	TFS
2021	370	61	78	156	39	32	TFS
2020	441	81	78	172	40	30	TFS
2019	550	98	78	166	40	27	TFS

TFS – Too Few Students (Less than 10)