

Mission

To establish and strengthen relationships between home and school in order to promote high expectations of students, staff, and parents while encouraging unique strengths in a nurturing and creative environment.

Vision

All students will achieve in an environment where each child is accepted, supported, valued, and challenged.

School Leadership

Principal
Dr. Tyra Harris-Thompson

Assistant Principal Ms. Shayna Bishop

Kingsley Elementary School 2051 Brendon Drive Dunwoody, GA 30338 (678) 874-8902 www.kingsleyes.dekalb.k12.ga.us



Academic Highlights

- STEAM Certification Pioneer: First STEAM certified school in Dunwoody since May 8,2019
- Leaders in COVID-19 Mitigation: Secured a \$20,000 grant for COVID-19 mitigation efforts
- Community Reading Initiative: One school, One Book For students, parents, and community members to promote literacy and togetherness
- Diverse Range of Clubs and Activities: Kingsley's Garden Club to STEM GEMS, Book Club,
 Kilometer Kids, Jewish Club, Drama Club, Chorus Club, and more
- Focus on Staff Wellness: Wellness Wednesdays Staff members can engage in self-care activities such as yoga, Zumba, meditation, and more

Priority Areas and Improvement Strategies

- English Language Arts
 - Phonics K-2
 - Explicit Vocabulary 3-5
- Mathematics
 - Problem-Solving K-5

School Performance

GADOE College and Career Ready Performance Index (CCRPI) Scores

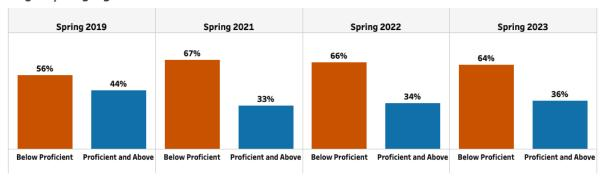
CCRPI scores were not available in 2020 and 2021

CCRPI COMPONENTS	2023	2022	2019	2018
CONTENT MASTERY	61.6	55.1	73.4	74.5
ENGLISH LANGUAGE ARTS	66.07	57.75	73.89	70.83
MATHEMATICS	63.70	49.65	74.63	76.06
SCIENCE	41.61	62.97	69.42	73.62
SOCIAL STUDIES	N/A	N/A	72.39	81.94
PROGRESS	98.1	N/A	85.9	84.8
ENGLISH LANGUAGE ARTS	95.84	N/A	91.48	85.45
MATHEMATICS	100.00+	N/A	77.91	83.59
ENGLISH LEARNERS	100.00+	76.73	96.86	87.51
CLOSING GAPS	87.5	N/A	52.3	50.0
READINESS	82.1	70.4	83.5	82.7
GRADE LEVEL READING/LITERACY	70.07	41.18	58.29	56.94
STUDENT ATTENDANCE	76.26	N/A	92.44	91.35
BEYOND THE CORE	100.00	99.69	99.74	99.76

KINGSLEY ELEMENTARY SCHOOL

Milestones End-of-Grade (EOG)

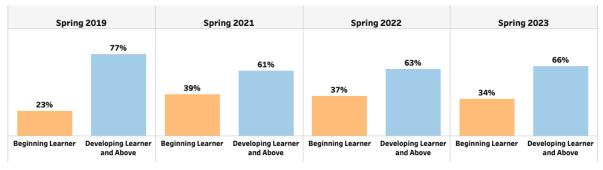
English / Language Arts



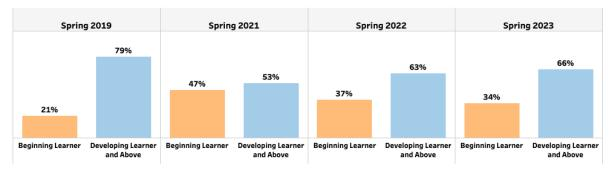
Mathematics

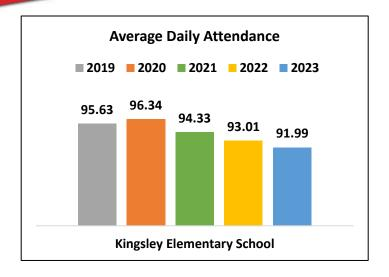


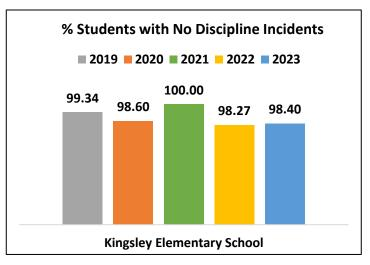
English / Language Arts



Mathematics







Kingsley Elementary School ▼			Student Demographic Summary			Active Students as of the Last Day of School	
	All Students	Black	Hispanic	White	Asian/Pacific Islander	Multi-Racial	Native American/ Alaskan Native
2023	345	32	263	100	23	15	TFS
2022	347	39	261	106	20	15	TFS
2021	389	36	231	89	20	11	TFS
2020	443	35	208	77	14	13	TFS
2019	435	33	209	69	19	15	TFS

TFS – Too Few Students (Less than 10)