

### Mission

For the school, parents and community to work collaboratively to provide rigorous educational opportunities that produce college and career ready students who will become productive citizens in a global society.

## Vision

To inspire all students to achieve educational excellence and to become life-long learners.

# **School Leadership**

Principal
Ms. Peggy Davis

Assistant Principal Ms. LaToya Carmichael

Kelley Lake Elementary School 2590 Kelly Lake Road Decatur, GA 30032 (678) 874-4802

www.kelleylakees.dekalb.k12.ga.us



# **Academic Highlights**

- 2023 Title 1 Reward School
- 2023-2024 GaDOE Mathematics \$4,000 grant awardee
- 2019-2020 Health Awareness \$3,807 grant awardee
- 2022-2023 Mental Health Wellness Grant Recipient from Metro RESA
- Partnership with Callanwolde Dance School

## **Priority Areas and Improvement Strategies**

- Literacy
  - Guided Reading
  - Balanced Literacy
- Mathematics
  - Math Workshop Model
  - Guided Math
- School Culture
  - Positive Behavior Management

## **School Performance**

### **GADOE College and Career Ready Performance Index (CCRPI) Scores**

CCRPI scores were not available in 2020 and 2021

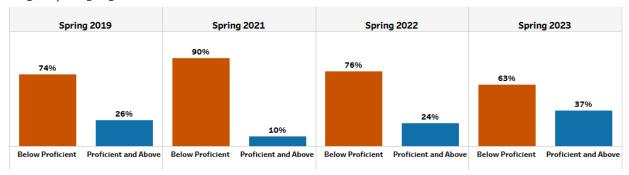
CCRPI COMPONENTS	2023	2022	2019	2018
CONTENT MASTERY	66.4	50.6	52.9	50.1
ENGLISH LANGUAGE ARTS	64.07	48.15	51.81	46.07
MATHEMATICS	76.04	57.41	59.72	59.06
SCIENCE	44.00	37.00	46.52	47.73
SOCIAL STUDIES	N/A	N/A	41.86	37.50
PROGRESS	100.0	N/A	100.0	76.4
ENGLISH LANGUAGE ARTS	100.00+	N/A	100.00+	66.45
MATHEMATICS	100.00+	N/A	100.00+	86.32
ENGLISH LEARNERS	TFS	TFS	TFS	TFS
CLOSING GAPS	100.0	N/A	60.7	46.4
READINESS	74.8	66.3	72.2	69.7
GRADE LEVEL READING/LITERACY	64.58	33.62	32.56	26.89
STUDENT ATTENDANCE	60.18	N/A	84.56	82.34
BEYOND THE CORE	99.57	99.05	99.44	100.00

TFS - Too Few Students (Less than 10)

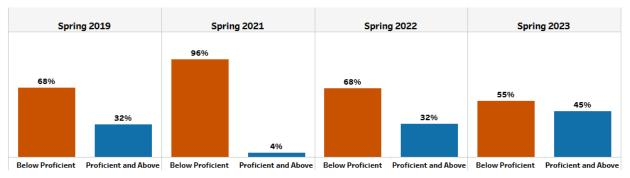
KELLEY LAKE ELEMENTARY SCHOOL

### Milestones End-of-Grade (EOG)

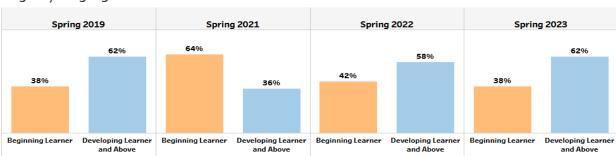
### English / Language Arts



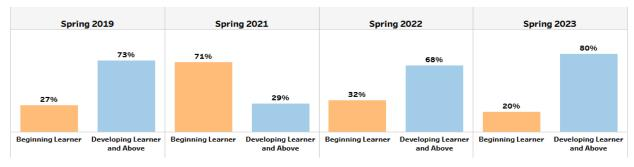
#### **Mathematics**

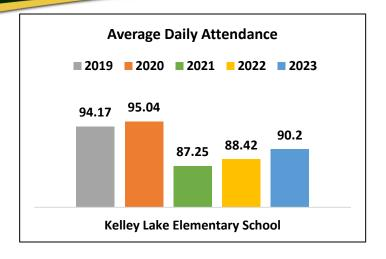


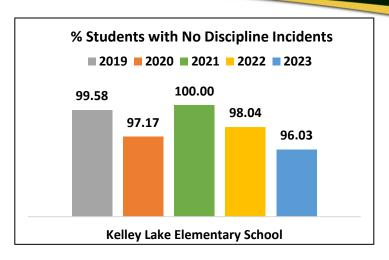
#### English / Language Arts



#### Mathematics







Kelley Lake Elementary Sch   Student Demographic Summary					Active Students as of the Last Day of School		
	All Students	Black	Hispanic	White	Asian/Pacific Islander	Multi-Racial	Native American/ Alaskan Native
2023	251	357	TFS	TFS	1	TFS	TFS
2022	339	361	TFS	TFS	0	TFS	TFS
2021	340	323	TFS	TFS	0	TFS	TFS
2020	374	316	10	TFS	0	TFS	TFS
2019	377	224	16	TFS	1	10	TFS

TFS – Too Few Students (Less than 10)