

### Mission

To develop engaged critical thinkers, with an intercultural view of the world, who are responsible, understanding, compassionate and free of stereotypes. By strengthening their foundation of reading, writing and problem solving, students will become selfmotivated lifelong learners.

## Vision

To develop students who are active learners, internationally minded, able to empathize with others, and have the intellect and skills to pursue lives of purpose and meaning in life beyond the classroom.

# **School Leadership**

Principal Ms. Sheveeta Bonner

**Assistant Principals** Ms. Jennifer Re Ms. Jerome Stevenson Mr. Phillip Patrick

**Druid Hills Middle School** 3100 Mount Olive Drive Decatur, GA 30033 (678) 874-7602



## **Academic Highlights**

- 2018, 2019, 2023 GaDOE Recognized PBIS School
- 5 Star Climate Rating
- 2023-2024 GaDOE Mathematics \$1,400 grant awardee
- 2021-2022 Enhanced \$5,200 grant awardee
- Regional Winner of Top School Math and Science Gizmo
- 2021 DCSD Library Media Specialist of the Year (LMSOTY) and the 2021 Metro Regional

## **Priority Areas and Improvement Strategies**

- **English Language Arts** 
  - Direct and explicit reading comprehension strategy instruction
  - Writing Workshop Model in standards-based English Language Arts
- **Mathematics** 
  - Mathematical Literacy in a Standards-Based Classroom
  - Concrete-Representational-Abstract (CRA)
- Science
  - 5E Instructional Model & Claims Evidence Reasoning (CER)
- **Social Studies** 
  - Implement the DBQ learning protocol in SS classes during daily instruction

### **School Performance**

### GADOE College and Career Ready Performance Index (CCRPI) Scores

CCRPI scores were not available in 2020 and 2021

CCRPI COMPONENTS	2023	2022	2019	2018
CONTENT MASTERY	63.7	58.3	67.5	63.0
ENGLISH LANGUAGE ARTS	69.18	63.76	69.87	65.32
MATHEMATICS	60.98	55.50	67.45	63.32
SCIENCE	57.24	55.65	62.46	58.72
SOCIAL STUDIES	61.75	52.67	65.86	59.44
PROGRESS	83.2	N/A	78.0	84.2
ENGLISH LANGUAGE ARTS	85.23	N/A	80.00	87.55
MATHEMATICS	88.63	N/A	82.10	82.30
ENGLISH LEARNERS	50.00	91.56	50.49	77.97
CLOSING GAPS	79.4	N/A	97.1	67.7
READINESS	83.3	78.2	84.4	82.9
GRADE LEVEL READING/LITERACY	72.47	56.89	63.11	58.60
STUDENT ATTENDANCE	77.81	N/A	89.96	90.77
BEYOND THE CORE	99.57	99.57	100.00	99.47

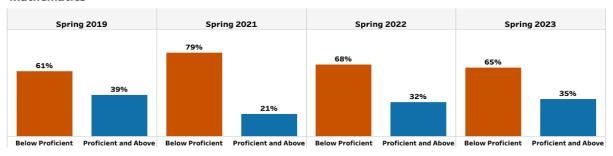
DRUID HILLS MIDDLE SCHOOL

### Milestones End-of-Grade (EOG)

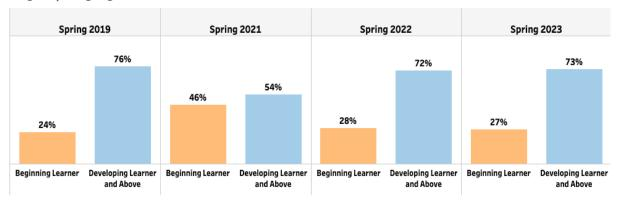
### English / Language Arts



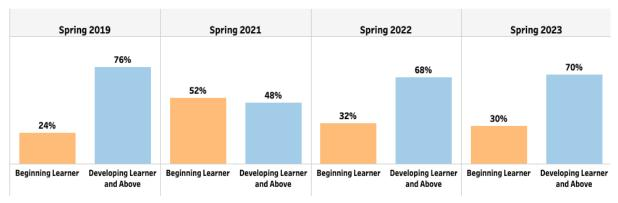
#### Mathematics

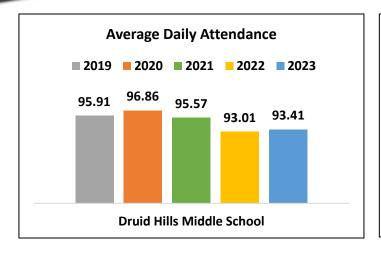


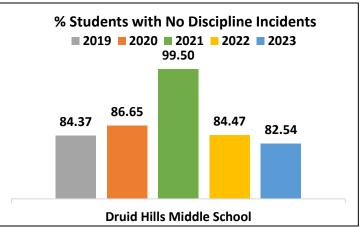
### English / Language Arts



#### Mathematics







Druid Hills M	iddle School	•	Student [	Student Demographic Summary			Active Students as of the Last Day of School	
	All Students	Black	Hispanic	White	Asian/Pacific Islander	Multi-Racial	Native American/ Alaskan Native	
2023	929	426	146	235	120	19	TFS	
2022	939	430	148	224	112	21	TFS	
2021	927	420	152	229	99	24	TFS	
2020	940	425	143	242	86	40	TFS	
2019	946	393	146	245	88	52	TFS	

TFS - Too Few Students (Less than 10)