

# Mission

To promote student growth and content mastery by preparing all students for college and career readiness.

## Vision

To become a school of distinction that empowers and inspires all students to achieve excellence in pursuit of their interests and passions.

## **School Leadership**

Principal Mr. Marcus Searcy

Assistant Principals Dr. Angela Jackson Ms. Octavia Freeman Dr. Mya Ward

Columbia Middle School 3001 Columbia Drive Decatur, GA 30034 (678) 875-0503

www.columbiams.dekalb.k12.ga.us



## Academic Highlights

- Consistent Growth in the average MAP RIT Reading and Math scores across all grade levels
- Special Interest Magnet School
- 2023-2024 GaDOE Mathematics \$4,000 grant awardee
- 2021-2022 Highest Infinite Campus Usage in the Columbia Cluster

### **Priority Areas and Improvement Strategies**

- Mathematics
  - Problem-Based Learning
  - Math Talks
- English Language Arts
  - Direct and Explicit Comprehension
  - Disciplinary Literacy
- School Climate
  - Restoration Practice

### **School Performance**

### GADOE College and Career Ready Performance Index (CCRPI) Scores

CCRPI scores were not available in 2020 and 2021

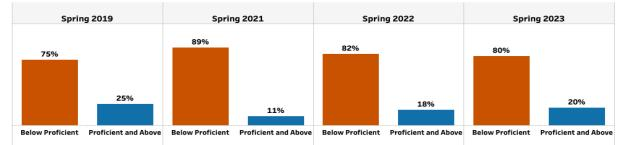
2023	2022	2019	2018
34.2	31.5	40.9	36.0
41.52	36.07	44.91	38.04
26.76	26.21	34.77	33.88
29.54	24.45	41.57	31.55
39.24	41.08	46.40	41.05
75.8	N/A	84.9	75.1
83.48	N/A	90.82	75.64
68.04	N/A	78.90	74.63
TFS	TFS	TFS	TFS
66.7	N/A	96.9	62.5
73.4	67.2	69.5	65.6
51.37	34.84	41.59	35.38
69.21	N/A	73.68	61.49
99.65	99.59	93.34	99.88
	41.52 26.76 29.54 39.24 <b>75.8</b> 83.48 68.04 TFS <b>66.7</b> <b>73.4</b> 51.37 69.21	34.2 31.5   41.52 36.07   26.76 26.21   29.54 24.45   39.24 41.08   75.8 N/A   83.48 N/A   68.04 N/A   TFS TFS   66.7 N/A   73.4 67.2   51.37 34.84   69.21 N/A	34.2   31.5   40.9     41.52   36.07   44.91     26.76   26.21   34.77     29.54   24.45   41.57     39.24   41.08   46.40     75.8   N/A   84.9     83.48   N/A   90.82     68.04   N/A   78.90     TFS   TFS   TFS     66.7   N/A   96.9     73.4   67.2   69.5     51.37   34.84   41.59     69.21   N/A   73.68

TFS - Too Few Students (Less than 10)

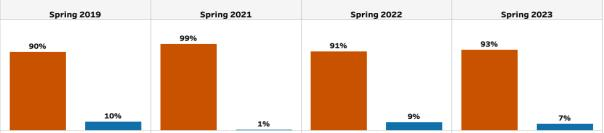
COLUMBIA MIDDLE SCHOOL

Milestones End-of-Grade (EOG)

### English / Language Arts

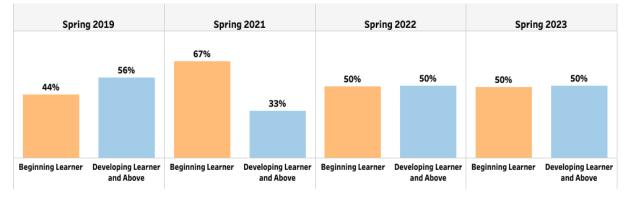


#### Mathematics



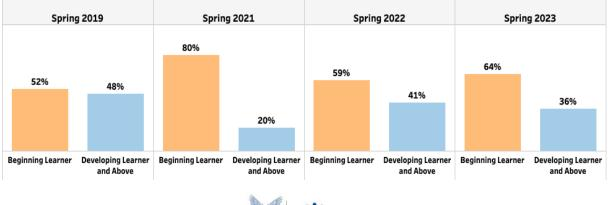
Below Proficient Proficient and Above Below Proficient Proficient and Above Below Proficient Proficient and Above Below Proficient Proficient and Above

### English / Language Arts



### Mathematics

**& 678.875.0502** 



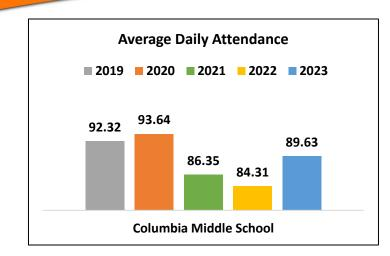


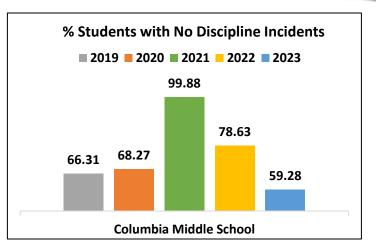
columbiams.dekalb.k12.ga.us

Prepared by the Department of Research, Data, and Evaluation www.dekalbschoolsga.org/research-data-evaluation

🛇 3001 Columbia Drive, Decatur, GA 30034

•





Columbia Middle School					Active Students as of the Last Day of School		
	All Students	Black	Hispanic	White	Asian/Pacific Islander	Multi-Racial	Native American/ Alaskan Native
2023	568	833	17	TFS	8	TFS	TFS
2022	730	812	16	TFS	4	11	TFS
2021	807	778	14	TFS	2	TFS	TFS
2020	849	688	24	TFS	3	TFS	TFS
2019	871	522	26	TFS	1	14	TFS

TFS – Too Few Students (Less than 10)



678.875.0502

2 🛛 🛇 3001 Columbia Drive, Decatur, GA 30034

columbiams.dekalb.k12.ga.us