

Mission

To provide rigorous instruction in a risk-free environment where all students feel valued and safe. We embrace all stakeholders of the community and encourage continuous parental and community involvement that inspires good character and citizenship.

Vision

To foster an environment that is highly regarded for its academic excellence, parental involvement and community engagement; which will prepare and inspire our students to compete in a global society.

School Leadership

Principal Vacant

Assistant Principal Ms. Candace Hardy

Columbia Elementary School 3230 Columbia Woods Drive Decatur, GA 30032 (678) 874-0702



Academic Highlights

- Recipients of SSTAGE Award (2021) for superb intervention practices
- Highest Parent percentage usage for Infinite Campus Region VI (DCSD)
- Recipient of a \$50,000 Public Land Grant to build an outdoor learning space near the creek

Priority Areas and Improvement Strategies

- Literacy
 - Reader's Workshop
 - Writer's Workshop
- Mathematics
 - Polya's Problem Solving Process
 - Concrete-Representational-Abstract (CRA)
- > School Climate
 - Components of PBIS
- Science
 - 5E Science Framework

School Performance

GADOE College and Career Ready Performance Index (CCRPI) Scores

CCRPI scores were not available in 2020 and 2021

CCRPI COMPONENTS	2023	2022	2019	2018
CONTENT MASTERY	39.0	35.7	39.6	38.3
ENGLISH LANGUAGE ARTS	36.74	35.83	38.23	35.60
MATHEMATICS	47.23	37.57	47.30	45.69
SCIENCE	21.05	29.42	24.41	24.08
SOCIAL STUDIES	N/A	N/A	35.55	38.27
PROGRESS	85.4	N/A	87.0	66.5
ENGLISH LANGUAGE ARTS	86.44	N/A	87.51	70.61
MATHEMATICS	84.28	N/A	86.52	62.41
ENGLISH LEARNERS	TFS	TFS	TFS	TFS
CLOSING GAPS	45.5	N/A	42.9	57.1
READINESS	68.5	61.8	68.8	66.1
GRADE LEVEL READING/LITERACY	48.77	23.89	29.32	25.97
STUDENT ATTENDANCE	56.74	N/A	77.13	72.47
BEYOND THE CORE	100.00	99.75	100.00	100.00

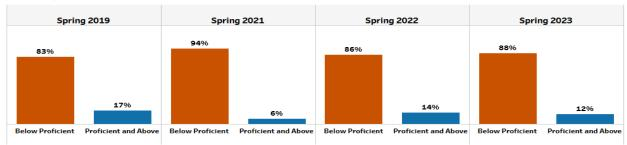
TFS - Too Few Students (Less than 10)

www.columbiaes.dekalb.k12.ga.us

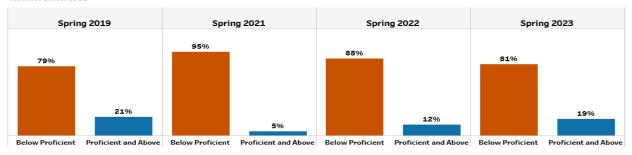
COLUMBIA ELEMENTARY SCHOOL

Milestones End-of-Grade (EOG)

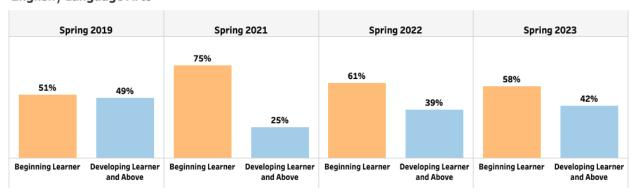
English / Language Arts



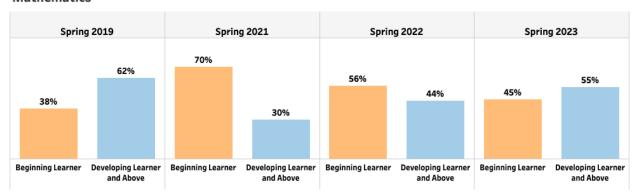
Mathematics



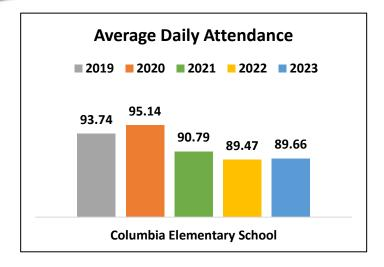
English / Language Arts

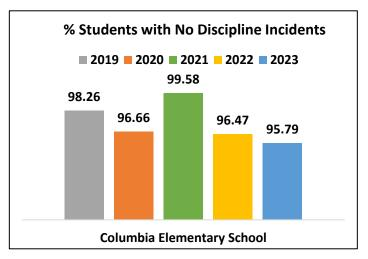


Mathematics









olumbia Elementary School 🔻			Student Demographic Summary			Active Students as of the Last Day of School	
	All Students	Black	Hispanic	White	Asian/Pacific Islander	Multi-Racial	Native American/ Alaskan Native
2023	410	566	10	TFS	1	TFS	TFS
2022	429	505	10	TFS	0	TFS	TFS
2021	441	425	10	TFS	1	TFS	TFS
2020	520	391	23	TFS	1	TFS	TFS
2019	585	374	23	TFS	1	TFS	TFS

TFS - Too Few Students (Less than 10)

