

Mission

Chesnut Elementary students will STEAM forward in the 21st Century as they hone their technical skills which will enable them to effectively navigate real-world problems they encounter. They will be challenged through rigorous content which will prepare them to think critically, investigate, communicate, ask questions, use their imaginations, collaborate to develop plans, and create solutions!

Vision

To have global minded students that think critically and creatively and collaborate and communicate with others as they prepare for 21st careers and actively contribute to their community.

School Leadership

Principal Mr. Lloyd McFarlane

Assistant Principal Dr. Laurie Jackson

Chestnut Elementary School 4576 N. Peachtree Road Dunwoody, GA 30338 (678) 676-7102

www.chesnutes.dekalb.k12.ga.us



Academic Highlights

- Advance ED STEM, Cognia STEM Certification
- 2020-2021 Implement \$5,000 grant awardee
- Distinguished Title 1 School 2020, 2021, 2022, 2023
- GADOE Single Statewide Accountability System Award 2019, 2020
- iReady Super School
- DCSD 2021-2022 Art Star Hall of Fame

Priority Areas and Improvement Strategies

- **English Language Arts**
 - **Phonemic Awareness and Phonics**
 - **Writing Process**
 - **Word Study**
- **Mathematics**
 - **Problem Solving K-5**
 - **Practices supportive of students in subgroups**

School Performance

GADOE College and Career Ready Performance Index (CCRPI) Scores

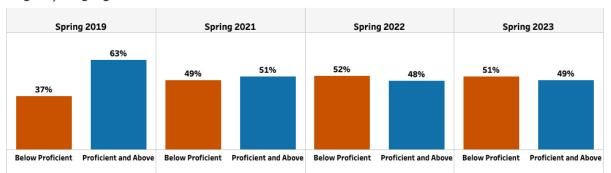
CCRPI scores were not available in 2020 and 2021

CCRPI COMPONENTS	2023	2022	2019	2018
CONTENT MASTERY	68.8	74.5	93.7	80.8
ENGLISH LANGUAGE ARTS	78.79	78.98	93.66	83.57
MATHEMATICS	69.52	72.57	91.95	77.77
SCIENCE	35.92	66.42	100.00+	82.10
SOCIAL STUDIES	N/A	N/A	92.48	80.30
PROGRESS	83.7	N/A	97.7	97.5
ENGLISH LANGUAGE ARTS	92.20	N/A	94.93	97.37
MATHEMATICS	71.49	N/A	100.00+	97.04
ENGLISH LEARNERS	100.00+	100.00+	100.00+	100.00+
CLOSING GAPS	17.5	N/A	100.0	100.0+
READINESS	87.0	79.6	88.0	85.2
GRADE LEVEL READING/LITERACY	78.05	60.34	71.81	61.70
STUDENT ATTENDANCE	83.33	N/A	92.46	93.79
BEYOND THE CORE	99.57	98.91	99.76	100.00

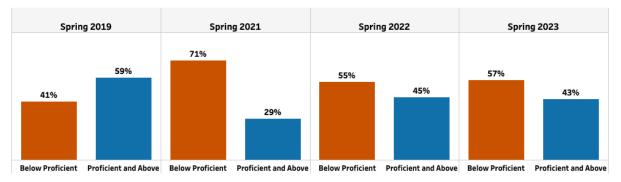
CHESNUT ELEMENTARY SCHOOL

Milestones End-of-Grade (EOG)

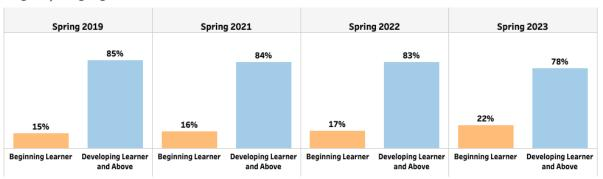
English / Language Arts



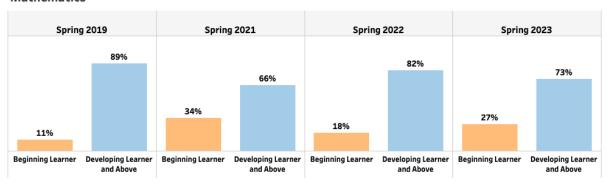
Mathematics

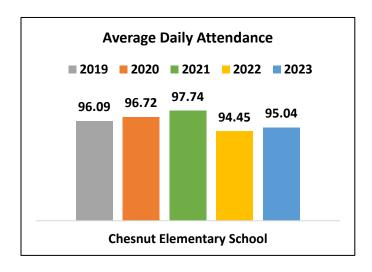


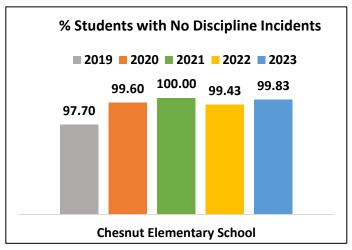
English / Language Arts



Mathematics







Chesnut Elementary School Student Demographic Summary					Active Students as of the Last Day of School		
	All Students	Black	Hispanic	White	Asian/Pacific Islander	Multi-Racial	Native American/ Alaskan Native
2023	492	134	119	121	43	22	TFS
2022	477	131	120	122	56	26	TFS
2021	437	131	129	92	55	26	TFS
2020	460	158	141	95	51	28	TFS
2019	443	169	140	109	42	29	TFS

TFS - Too Few Students (Less than 10)