

### Mission

To develop students to become independent productive citizens and responsible life-long learners in a global society.

### Vision

To promote teacher empowerment, involve parents and the community in the school's success and equip students with the academic instruction, social and emotional development, and character education necessary for their future endeavors.

# **School Leadership**

Principal Ms. Ayana Smith

Assistant Principals
Ms. Christie Riley
Dr. Faye Hamilton-Collins
Mr. Charles Barker

Chapel Hill Middle School 3535 Dogwood Farm Road Decatur, GA 30034 (678) 676-8503



# **Academic Highlights**

- 2023 Academic gains in all content areas; 100% of Magnet Students passed in Mathematics/English Language Arts
- Scored 80% and higher on the 2023 Closing Gaps, Progress & Readiness CCRPI Components
- 2023 GaDOE Recognized PBIS School
- 2021-2022 Nutrition and Physical Activity Enhanced \$4,000 grant awardee
- 2023-2024 GaDOE Mathematics \$3,999 grant awardee
- District wide Teacher Residency Academy
- Top ranked athletic programs within the district

## **Priority Areas and Improvement Strategies**

- English Language Arts/Reading
  - Close Reading Strategy
  - Vocabulary Acquisition
  - Writing: Jane Schaffer Writing Strategy
- Mathematics
  - Implement Math Talks
  - Polya's Problem Solving Process
- School Climate/Attendance
  - Improve overall attendance rate by 90% or above
  - Implement PBIS to full implementation and MBK/MSK
  - Implement Attendance Intervention Contracts/Plans

### **School Performance**

## **GADOE College and Career Ready Performance Index (CCRPI) Scores**

CCRPI scores were not available in 2020 and 2021

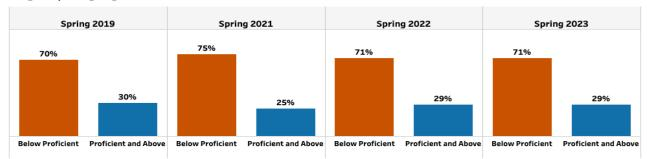
CCRPI COMPONENTS	2023	2022	2019	2018
CONTENT MASTERY	46.2	43.5	50.1	45.7
ENGLISH LANGUAGE ARTS	50.94	50.70	54.61	48.51
MATHEMATICS	41.62	37.85	47.32	45.07
SCIENCE	44.48	43.56	45.68	40.19
SOCIAL STUDIES	47.68	39.05	49.31	44.41
PROGRESS	87.9	N/A	73.4	68.6
ENGLISH LANGUAGE ARTS	88.50	N/A	74.19	70.23
MATHEMATICS	87.22	N/A	72.65	66.99
ENGLISH LEARNERS	TFS	TFS	TFS	TFS
CLOSING GAPS	80.6	N/A	87.5	0.0
READINESS	80.1	71.5	79.8	77.0
GRADE LEVEL READING/LITERACY	60.40	46.70	51.76	49.58
STUDENT ATTENDANCE	80.13	N/A	87.58	81.80
BEYOND THE CORE	99.86	96.24	100.00	99.75

TFS - Too Few Students (Less than 10)

CHAPEL HILL MIDDLE SCHOOL ▼

#### Milestones End-of-Grade (EOG)

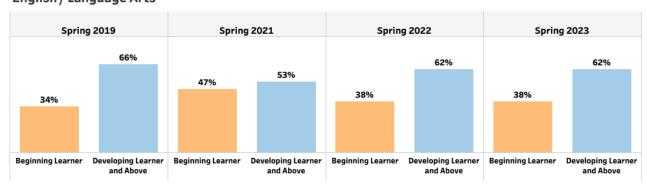
#### English / Language Arts



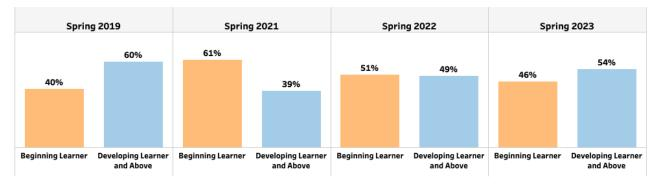
#### Mathematics

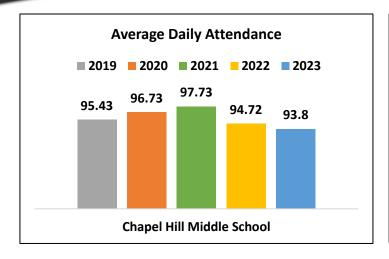


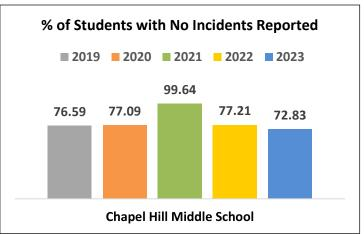
#### English / Language Arts



#### Mathematics







Chapel Hill Middle School ▼			Student Demographic Summary			Active Students as of the Last Day of School	
	All Students	Black	Hispanic	White	Asian/Pacific Islander	Multi-Racial	Native American/ Alaskan Native
2023	692	797	12	TFS	11	14	TFS
2022	798	794	10	TFS	8	11	TFS
2021	789	757	17	TFS	1	10	TFS
2020	831	737	33	TFS	3	16	TFS
2019	841	639	28	TFS	5	15	TFS

TFS – Too Few Students (Less than 10)