

### Mission

To provide differentiation, high-yield strategies, and social-emotional learning opportunities to ensure that all students become critical and creative 21st -century thinkers such that they experience success in high school, college, the workforce, and life.

### Vision

To provide a quality educational experience that meets students' individual needs via a collaborative effort between school, family, and community.

# **School Leadership**

Principal Mr. Brenton Williams

Assistant Principals
Ms. Yolanda Cromer-Nunn
Ms. Cagina Noird
Mr. Kenneth Linsley

Chamblee Middle School 3601 Sexton Woods Drive Chamblee, GA 30341 (678) 874.8202

www.chambleems.dekalb.k12.ga.us



## **Academic Highlights**

- 2019, 2023 GaDOE Recognized PBIS Operational School
- Cognia and GaDOE Accredited STE(A)M School
- Georgia PTA Outstanding School Award
- U.S. News & World Report 2024: #1 in DCSD Middle Schools, # 39 in Georgia Middle Schools

## **Priority Areas and Improvement Strategies**

- Mathematics
  - Computational Fluency
  - Mathematical Discourse
- Reading
  - Marzano's Summarizing Strategy
  - Scaffolded Reading Strategy

### **School Performance**

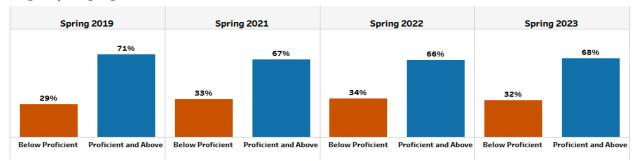
**GADOE College and Career Ready Performance Index (CCRPI) Scores** 

CCRPI scores were not available in 2020 and 2021

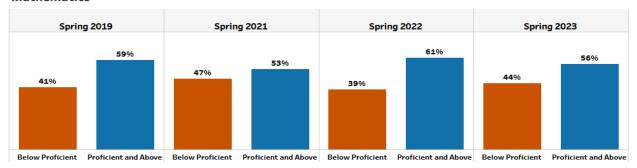
CCRPI COMPONENTS	2023	2022	2019	2018
CONTENT MASTERY	92.7	89.8	93.6	87.8
ENGLISH LANGUAGE ARTS	97.13	91.14	96.40	86.71
MATHEMATICS	88.42	88.39	91.82	85.13
SCIENCE	87.51	85.76	83.82	87.09
SOCIAL STUDIES	97.78	93.70	100.00+	99.72
PROGRESS	94.5	N/A	87.3	73.7
ENGLISH LANGUAGE ARTS	99.07	N/A	87.28	79.04
MATHEMATICS	97.30	N/A	86.60	72.17
ENGLISH LEARNERS	61.07	60.17	91.03	56.98
CLOSING GAPS	97.2	N/A	100.0	48.4
READINESS	91.7	88.1	91.8	90.2
GRADE LEVEL READING/LITERACY	87.24	76.26	82.47	76.62
STUDENT ATTENDANCE	88.08	N/A	93.24	94.30
BEYOND THE CORE	99.89	100.00	99.79	99.79

### Milestones End-of-Grade (EOG)

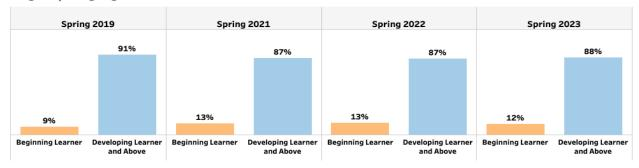
#### English / Language Arts



#### Mathematics

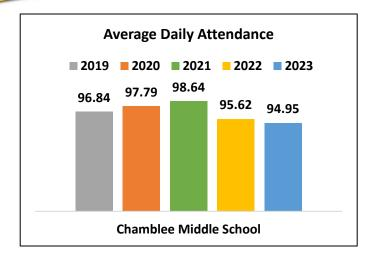


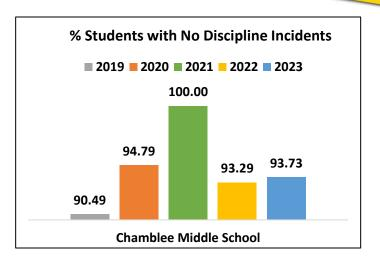
#### English / Language Arts



#### Mathematics







Chamblee Middle School ▼			Student Demographic Summary			Active Students as of the Last Day of School	
	All Students	Black	Hispanic	White	Asian/Pacific Islander	Multi-Racial	Native American/ Alaskan Native
2023	952	218	180	415	112	45	TFS
2022	972	228	175	433	113	50	TFS
2021	986	212	185	425	109	51	TFS
2020	1,002	208	191	411	97	63	TFS
2019	974	184	202	398	97	65	TFS

TFS – Too Few Students (Less than 10)