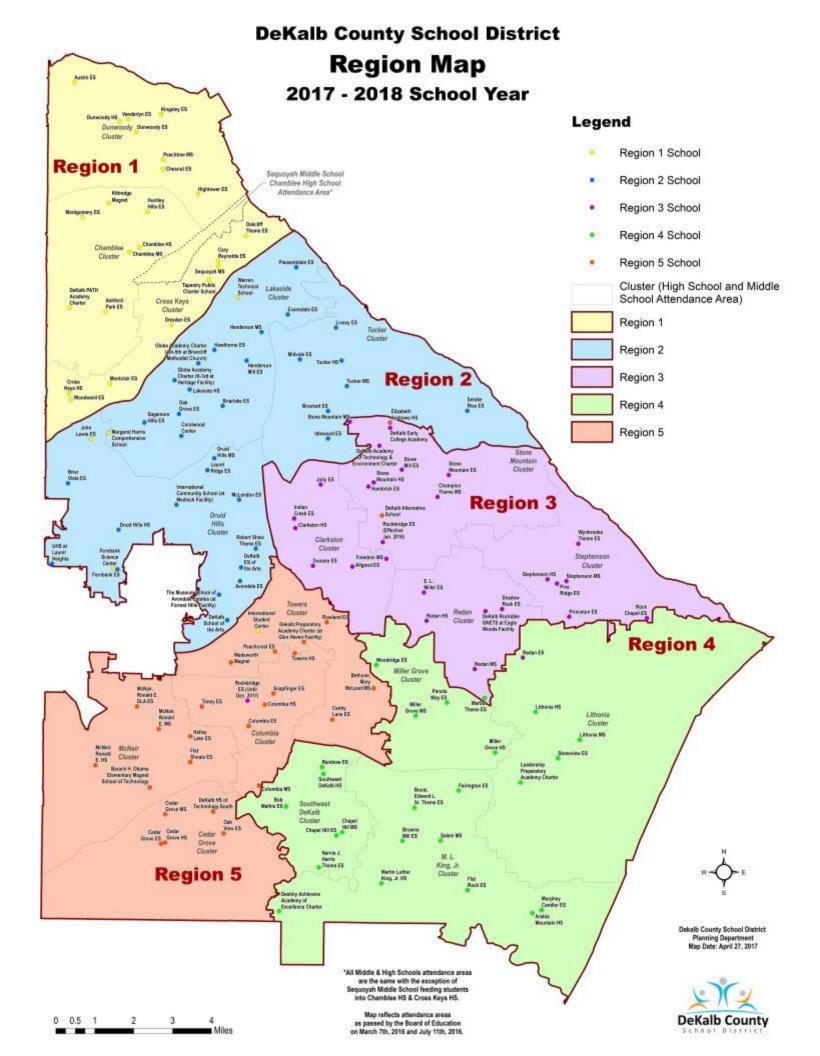


Capital Improvement Program 2012 - 2017

Period Ending December 31, 2017 MONTHLY STATUS REPORT







To the Members of the DeKalb County Board of Education (BOE), DeKalb County School District (DCSD) Superintendent, DCSD staff, DCSD students, DCSD Education Special Purpose Local Option Sales Tax (E-SPLOST) Advisory Committee, and DeKalb County community, the AECOM Team (AECOM), which includes CERM and EGM is pleased to issue the Monthly Status Report (MSR) for the period ending December 1, 2017 to December 31, 2017 for the DeKalb County School District's Capital Improvement Program (CIP). This Program includes DCSD's 2012-2017 CIP (E-SPLOST IV) and the remainder of the District's E-SPLOST III projects.

AECOM has a considerable amount of experience in design and construction, which we are using to make this the most successful CIP that DCSD has experienced. AECOM is dedicated to providing clear and concise program / project management. The purpose of this report is to provide the highlights of the program and projects. This monthly report is an important tool we use to gather the facts, analyze them as a whole, determine the most beneficial path for the School District and the community, and make informed decisions.

For the Month of December 2017, we managed approximately \$412.0 million including, \$2.0 million in E-SPLOST III projects (1 active projects total) and about \$410.0 million in E-SPLOST IV projects (116 active projects in a number of schools).

This monthly summary includes separate project reports on all "active" projects in Design Procurement, Design, Construction Procurement, Construction, or Non-Construction phases.

We are dedicated to making this a successful program for all. For questions or comments about this report, please send your query in writing to the DCSD Operations Division – Department of Facilities Management, ATTN: AECOM Program Director, John D. Wright, 1780 Montreal Road, Atlanta, GA 30084.

Sincerely,

mM

John D. Wright DCSD CIP Program Director

As required by the District's policy and as a convenience to you, we have posted an electronic version of this report on the E-SPLOST IV web page at *http://www.dekalb.k12.ga.us/operations/monthly-status-report/*

This page has been intentionally left blank

Capital Improvement Program MONTHLY STATUS REPORT

SECTION A. EXECUTIVE SUMMARY

- Program Description
- Program Funding, Obligations & Expenditures
- Status of Funding, Obligations, and Expenditures
- General Program Progress
- Earned Value Management Initiative
- Key Focus Areas for the Following Month
- Alphabetical List of E-SPLOST III and IV Projects
- Completed Projects



EXECUTIVE SUMMARY.

This section of the report provides a high-level snapshot of the month's activities on a Program Level. This section contains a description of the Program along with any major changes that may have occurred during this period. This includes a status of revenues and expenditures for both E-SPLOST III & IV, a graphical representation of the E-SPLOST revenues as it relates to the obligations that have been incurred, and the progress of the Program.

A. EXECUTIVE SUMMARY

Within this Executive Summary, we provide a brief overview of the Program Elements

- 1. Program Funding, Obligations, and Expenditures
- 2. Status of Funding, Obligations, and Expenditures
- 3. General Program Progress
- 4. Earned Value Management
- 5. Key Focus Areas for Next Month
- 6. Alphabetical List of E-SPLOST III and E-SPLOST IV Projects
- 7. Completed Projects

This month's report includes reporting from December 1, 2017 – December 31, 2017. The data date for this period is **December 31, 2017**. We collect and present the information that is available as of the data date.

Program Description

The Capital Improvement Program touches many of the facilities and schools in the DeKalb County School District. The primary areas of focus for the CIP include:

- Retirement of existing CIP's financial debt
- Completion of E-SPLOST III work
- New/replacement of seven (7) elementary schools and one (1) middle school
- Major roofing, HVAC, code & life safety improvements
- Six (6) major additions and/or renovations
- Career technology, fine arts, & classroom additions
- Renovations of classrooms from floor to ceiling
- Technology upgrades to all facilities
- Replacement of school buses and aging service vehicles

1. Program Funding, Obligations, & Expenditures

Tables 1 and 2 reflect the sales tax receipts for E-SPLOST III and E-SPLOST IV. For E-SPLOST III, all GaDOE Reimbursements revenue for Martin Luther King Jr. High School, Miller Grove High School, and Southwest DeKalb High School projects, have been collected bringing the total collected to date to \$29.5 million. For E-SPLOST IV, we have accrued \$29.5 million to date in GaDOE Reimbursements for Fernbank ES, Peachcrest ES, Barack H. Obama Magnet School of Technology, Rockbridge ES and Henderson MS.

The total program budgeted receipts over the life of the program for E-SPLOST IV is \$618.4 million of which \$491.3 million is anticipated from sales tax receipts, \$89.1 million is anticipated in reimbursements from the GaDOE, and \$38.0 million in bonds issued by the District to enable the implementation of system-wide technology upgrades, vehicle purchase, and infrastructure refresh which began in early 2013.





Distribution of the E-SPLOST IV revenue from the Georgia Department of Revenue lags one month from when the actual revenue is collected at the cash register by merchants.

Program Funding Table 1 & 2 below reflect current obligations and expenditures for E-SPLOST III & E-SPLOST IV for the period ending **December 31, 2017**.

Period Ending December 31, 2017:

Table 1 - Funding	6
-------------------	---

		SPLC	III ST III				
Through this Period:	Original Budget	Revised Budget*	Current Budget**	Forecasted Receipts through this period	Actual Receipts Collected	% of Original Budget Collected	% of Current Budget Collected
Sales Tax Receipts (SPLOST)	\$466.0M	\$490.1M	\$488.1M	\$488.1M	\$488.1M	104.7%	100.0%
Anticipated DOE Reimbursments	-	\$23.5M	\$23.3M	\$23.3M	\$23.6M	N/A	101.3%
Technology Bond	-	-	-	-	-	-	-
Interest	-	-	-	-	-	-	-
Total Funding	\$466.0M	\$513.6M	\$511.4M	\$511.4M	\$511.7M	109.8%	100.1%
* Per 2015 MIDTERM ASSESSMENT							
		SPLC	ST IV				
			1				1

		SPLO	ST IV				
Through this Period:	Original Budget	Revised Budget*	Current Budget**	Forecasted Receipts through this period	Actual Receipts Collected	% of Original Budget Collected	% of Current Budget Collected
Sales Tax Receipts (SPLOST)	\$475.0M	\$491.3M	\$509.8M	\$491.4M	\$509.1M	107.2%	99.9%
Anticipated DOE Reimbursments	\$21.0M	\$89.1M	\$89.1M	\$43.3M	\$29.5M	140.7%	33.2%
Interest	-	-	-	-	\$1.03M	-	N/A
Technology Bond	-	\$38.0M	\$38.0M	\$38.0M	\$38.0M	-	100.0%
Total Funding	\$496.0M	\$618.4M	\$636.9M	\$573.8M	\$577.6M	102.0%	90.7%
** Der Sentember 2015 Beard Action ** Der Sentember 2017 Beard Action							

** Per September 2016 Board Action

** Per September 2017 Board Action

Period Ending December 31, 2017: Table 2 - Obligations and Expenditures

			THR	DUGH THIS PE	RIOD
	Current Budget	Actual Receipts	Forecasted Obligations	Actual Obligations thru this period	Actual Expenditures thru this period
SPLOST III	\$511.4M	\$511.7M	-	\$462.3M	\$439.1M
SPLOST IV	\$636.9M	\$577.6M	\$468.3M	\$400.4M	\$340.9M

2. Status of Funding, Obligations, and Expenditures

Because the SPLOST IV Program is operated on a "cash flow basis," it is critical for the actual funding received to trend at or above the budgeted/planned funding and above projected obligations. Actual sales tax revenue receipts are trending 3% above projected funding levels for this period.

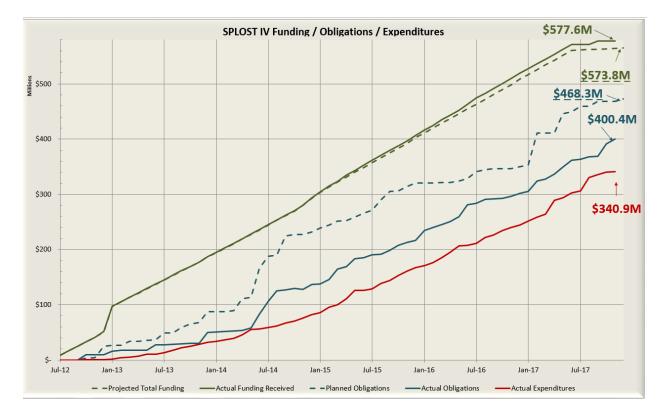
In the Graph below, "Funding" is shown in green, "Obligations" are shown in blue, and "Expenditures" are shown in red. Projected values are shown in dotted lines and actual values are shown in solid lines.





As you can see from this table, the actual funding received to date exceeds the projected funding and the actual obligations are less than the total projected obligations. The requirement is to keep the obligations less than the funding.

Chart 1 E-SPLOST IV Funding, Obligations, and Expenditures *Period Ending December 31, 2017*







3. General Program Progress

		Program Budget Totals by Phase (Updated) - Period Ending December 31, 2017						
	E-SPLOST	III CIP Active	QSCI	B (415)	E-SPLOST IV		Program Budget Totals	
	Current Period 11/30	Current Period 12/31	Current Period 11/30	Current Period 12/31	Current Period 11/30	Current Period 12/31	Period Ending November '17	Period Ending December '17
Planning	-	-	-	-	11	9	\$6,661,821	\$5,049,109
Design Procurement	-	-	-	-	1	1	\$2,084,983	\$2,084,983
Design	-	-	-	-	4	4	\$30,721,215	\$30,721,215
Construction Procurement	-	-	-	-	21	21	\$19,961,897	\$19,961,897
Construction	1	1	-	-	25	23	\$118,006,229	\$116,325,023
Close-Out	43	43	1	1	70	74	\$368,978,919	\$372,272,837
Non-Construction	-	-		-	22	22	\$156,971,245	\$156,971,245
Total Projects	44	44	1	1	154	154	\$703,386,309	\$703,386,309

*** Please note that an additional project (801-422) Fire/Life Safety), has been added to the SPLOST IV program, per an April 2015 Board action. This increased the E-SPLOST IV project list from 157 to 158. Nine stadium projects and one Henderson MS project were consolidated into six projects resulting in a final project list of 148. Please note that six additional projects (135-422) Warren Tech School Improvements), (136-422) Modular Buildings & Parking Improvements), (137-422) Terry Mill Elementary School, (138-422) Warren Tech School Improvements, (516-422) Elementary School Prototype Development), & (517-422) Feasibility Study), have been added to the E-SPLOST IV program, per an October 2015 Board action. Per an March 2016 Board action, project 518-422 Land Purchase has been added to the E-SPLOST IV program. This increased the E-SPLOST IV project list from 148 to 153. The program budget total has dropped due to the financial close-out of three E-SPLOST III projects, 421-120-022 Dunwoody HS, 421-304 ADA Group D, and 421-305 ADA Group E.

Highlighted Efforts this Reporting Period

December Procurement Highlight

• There were no awards for SPLOST IV in December.

Please go to the DCSD link http://www.dekalb.k12.ga.us/solicitations/ to view all current CIP RFPs.





E-SPLOST Advisory Committee

The last Advisory Committee Meeting was December 6, 2017. Each month, the CIP Team presents the status of the program to the Committee. After the presentation, the Committee has the opportunity to ask questions for further clarification. Please refer to the following link for meeting minutes http://www.dekalb.k12.ga.us/splost-iv/advisory-committee/.

The next E-SPLOST Advisory Committee meeting is scheduled for January 24, 2018.

4. Earned Value Management Initiative

- Earned Value Management (EVM) is a project management technique for measuring project performance and progress against the project plan in an objective manner. It has the ability to combine measurements of scope, schedule, and costs in a single integrated system. An industry standard, Earned Value Analysis is utilized to:
 - measure a project's progress
 - o forecast its completion date and final cost
 - provide schedule and budget variances along the project plan and identifies work to be accomplished
- The following schedule and cost performance indicators will be utilized to measure specific project performance in accordance with the EVM methodology:
 - Schedule performance ratio (SPR) the ratio of the approved budget for the work performed to the approved budget for the work planned. The SPR reflects the relative amount the project is ahead of or behind schedule, sometimes referred to as the project's schedule efficiency. SPR projects the schedule performance for the remainder of the task.
 - SPR= At Completion Duration / Planned Duration
 - SPR>1 means project is behind schedule
 - Cost performance ratio (CPR) The ratio of the approved budget for work performed to what is actually spent for the work. The CPR reflects the relative value of work done compared to the amount paid for it, sometimes referred to as the project's cost efficiency. CPR projects the cost performance for the remainder of the task.
 - CPR= Estimate At Completion (EAC) / Current Budget (CB)
 - CPR>1 means project is over budget
- Earned Value is needed because it provides an "Early Warning" signal for prompt corrective action.
 - Bad news does not age well
 - o Still time to recover
 - Timely request for additional funds
- Performance Metrics

Green – Project is ahead of schedule and is under budget

Amber – Project is on schedule and at budget

Red – Project is behind schedule or over budget





5. Key Focus Areas for Next Month

Major Projects

DOE Reimbursements – For this reporting period, DOE payments received to date for E-SPLOST IV are approximately \$29.5 million collected from E-SPLOST IV projects Fernbank ES, Peachcrest ES, Barack H. Obama Magnet School of Technology, Rockbridge ES and Henderson Middle School. The CIP Staff will continue to coordinate with various Architects/Contractors and respective District Managers to make certain all documentation for application submitted to the Ga DOE is timely.

Proliance Transition – AECOM has procured a new program-wide management system called Proliance by Trimble. As the CIP team transitions to Proliance, the Monthly Status Reports production has been trimmed in specific sections to increase efficiency while preparing the new system. Future MSRs will utilize the robust reporting capabilities of Proliance and our companion report writer tool Cognos.

The Proliance architecture and data transfer from Primavera Contract Manager (former Project Management Information System) has been completed and the soft roll out has begun. Proliance will be utilized for budget and cost management, earned value management, change orders, meeting minutes, daily reports, Requests for Information, Project Submittals and Design reviews. Proliance training is ongoing with DCSD staff, Architects / Engineers and General Contractors.



6. Alphabetical List of E-SPLOST III and E-SPLOST IV Projects

Project Name	Project #	E-SPLOST III / IV	REGIONS	SPR	CPR
ADA Group A-3	421-301-023		DCSD		
ADA Group B-3	421-302-003	111	DCSD		
ADA Group C-2	421-303-012	111	DCSD		
ADA Group C-3	421-303-013	111	DCSD		
ADA Group D	421-304	111	DCSD		
ADA Group E	421-305	III	DCSD		
Adams Stadium - Improvements	200-422	IV	2		
Adams Stadium - Survey	201-422	IV	2		
Adams Stadium - Turf/Track	202-422	IV	2		
Allgood ES - Capital Renewal	300-422	IV	3		
AllIgood ES- Kitchen	421-341-043	III	3		
Arts School at former Avondale	510-422	IV	2		
Ashford Park ES - ADA Group D	421-304	111	1		
Ashford Park ES - Capital Renewal	400-422	IV	1		
Austin ES Replacement	501-422	IV	1		
Avondale ES - Capital Renewal	401-422	IV	2		
Avondale MS - Capital Renewal	301-422	IV	2		
Avondale Stadium - Improvements	203-422	IV	2		
Avondale Stadium - Survey	204-422	IV	2		
Avondale Stadium - Turf/Track	205-422	IV	2		
Bob Mathis ES – ADA	100-422	IV	4		
Bouie ES - Capital Renewal	302-422	IV	4		
Briar Vista ES - ADA Group C-2	421-303-012	111	2		
Briar Vista ES - ADA	101-422	IV	2		
Briarlake ES - ADA Group C-2	421-303-012	111	2		
Briarlake ES - Code Requirements	402-422	IV	2		
Brockett ES - Code Requirements	403-422	IV	2		
Browns Mill ES - Capital Renewal	303-422	IV	4		
Bulk Purchase - Plumbing Fixtures	421-322-001	111	DCSD		
Canby Lanes ES - ADA	102-422	IV	5		
Cary Reynolds ES - ADA	103-422	IV	1		
Cedar Grove ES – ADA	104-422	IV	5		
Cedar Grove HS -	404-422	IV	5		
Cedar Grove HS – Supplemental	421-115-002	III	5		
Cedar Grove MS - Capital Renewal	304-422	IV	5		
Chamblee HS – Replacement	421-117	111	1		
Chamblee HS Replacement	415-117	415	1		
Chamblee MS - Capital Renewal	305-422	IV	1		
Champion MS - Capital Renewal	306-422	IV	3		
Chapel Hill ES - ADA Group E	421-305	III	4		
Chapel Hill ES - Capital Renewal	307-422	IV	4		
Chapel Hill MS – ADA	105-422	IV	4		
Chesnut ES - Code Requirements	405-422	IV	1		
Clarkston HS - Capital Renewal	406-422	IV	3		
Clifton ES - ADA Group E	421-305	111	5		





Project Name	Project #	E-SPLOST III / IV	REGIONS	SPR	CPR
Clifton ES - Capital Renewal	407-422	IV	5		
Clifton ES- Ceiling Tiles	421-341-039	111	5		
Columbia ES - Capital Renewal	308-422	IV	5		
Columbia MS - Capital Renewal	309-422	IV	5		
Coralwood Center Addition	511-422	IV	2		
Cross Keys HS - Capital Renewal	310-422	IV	1		
Cross Keys HS – Supplemental	421-106-002	111	1		
DCSD Consultants	904-422	IV	DCSD		
DCSD Staff	903-422	lv	DCSD		
DeKalb ES of Arts at Terry Mill	408-422	IV	2		
DeKalb HS of Technology South - Capital Renewal	409-422	IV	5		
DeKalb Trans ADA Group B-3	421-302-003	111	5		
Demolition	905-422	IV	0		
Doraville Driver's Ed - Capital Renewal	311-422	IV	1		
Dresden ES – ADA	106-422	IV	1		
Druid Hills MS - Code Req (Former Shamrock MS)	427-422	IV			
Druid Hills HS - Code Requirements	410-422	IV	2		
Dunaire ES - ADA	107-422	IV	3		
Dunwoody HS - Capital Renewal	338-422	IV	1		
Dunwoody HS - Supplemental	421-120-002	111	1		
Early Learning Center	502-422	IV	DCSD		
East Campus	411-422	IV	3		
Eldridge Miller ES - ADA	108-422	IV	3		
Emergency Generators E	421-321-015E	111	DCSD		
Emergency Generators F	421-321-015F	111	DCSD		
Emergency Generators G	421-321-015G	Ш	DCSD		
Engineering Studies	398-422	IV	DCSD		
ES Prototype Development	500-422	IV	4		
Evansdale ES - ADA Group D	421-304	111	2		
Evansdale ES - Code Requirements	412-422	IV	2		
Fairington ES – ADA	109-422	IV	4		
Fernbank Center - ADA Group C-2	421-303-012		2		
Fernbank ES Replacement	503-422	IV	2		
Fire/Sprinkler/Life Safety Improvements	801-422	IV	DCSD		
Flat Rock ES - Code Requirements	413-422	IV	4		
Flat Shoals ES – ADA					
	110-422	IV	5		
Freedom MS - Capital Renewal General Services	312-422	IV	3		
	902-422	IV	DCSD		
Barack Obama ES Replacement	504-422	IV	5		
Hallford Stadium - Improvements	206-422	IV	5		
Hallford Stadium - Turf/Track	207-422	IV	5		
Hambrick ES - ADA	111-422	IV	3		
Hambrick ES - HVAC	421-136	111	3		
Hawthorne ES - Code Requirements	414-422	IV	2		
Henderson Mill ES - ADA C-2	421-303-012	111	2		
Henderson Mill ES	415-422	IV	2		
Henderson MS – Track	421-230		2		





Project Name	Project #	E-SPLOST III / IV	REGIONS	SPR	CPR
Henderson MS Renovation/Addition	512-422	IV	2		
Hightower ES - Capital Renewal	313-422	IV	1		
Huntley Hills ES - ADA	112-422	IV	1		
Idlewood ES – ADA	113-422	IV	2		
Indian Creek ES - Code Requirements Indian Creek ES - HVAC	114-422 421-139	IV 	3 3		
International Student Center - Capital Renewal	314-422	IV	1		
Jolly ES - ADA	115-422	IV	3		
Kelly Lake ES - ADA	116-422	IV	5		
Kingsley ES - ADA	117-422	IV	1		
Kittredge ES - Code Requirements	417-422	IV	1		
Knollwood ES - Capital Renewal	315-422	IV	5		
Knollwood ES - HVAC	421-132-002	III	5		
Lakeside HS - Career Tech, ADA	421-125	111	2		
Laurel Ridge ES – ADA	118-422	IV	2		
Lithonia MS – ADA	119-422	IV	4		
Livsey ES - Capital Renewal	418-422	IV	2		
_ocal School Priority Request	800-422	IV	DCSD		
M.L. King, Jr., HS - Capital Renewal	316-422	IV	4		
Marbut ES - Capital Renewal	317-422	IV	4		
Margaret Harris - ADA Group A-3	421-301-023	111	1		
Margaret Harris School – Code	419-422	IV	1		
Martin Luther King, Jr. HS	421-127	III	4		
McLendon ES - Capital Renewal	420-422	IV	2		
McNair HS Capital Renewal	318-422	IV	5		
McNair MS - Track Replacement	421-231	111	5		
McNair MS Replacement	505-422	IV	5		
Meadowview ES – ADA	120-422	IV	5		
Meadowview ES - ADA Group E	421-305	III	5		
Nedlock ES - Capital Renewal	319-422	IV	2		
Nidvale ES - ADA Group C-3	421-303-013	111	5		
Midvale ES - ADA	121-422	IV	2		
Midway ES - ADA Group B-3	421-302-003	111	5		
Midway ES - Capital Renewal	320-422	IV	5		
Miller Grove HS - Addition	421-128		4		
Miller Grove MS - ADA Group E	421-305	111	4		
Miller Grove MS - ADA	122-422	IV	4		
Montclair ES - Code Requirements;	421-422	IV	1		
Montgomery ES - ADA	123-422	IV	1		
Montgomery ES - HVAC	421-138	111	1		





Project Name	Project #	E-SPLOST III / IV	REGIONS	SPR	CPR
Montgomery ES HVAC	001-422	IV	1		
Murphey Candler ES – ADA	124-422	IV	4		
Narvie Harris ES - Capital Renewal	321-422	IV	4		
North DeKalb Stadium - Improvements	208-422	IV	1		
North DeKalb Stadium – Survey	209-422	IV	1		
North DeKalb Stadium - Turf/Track	210-422	IV	1		
Oak Grove ES - Code Requirements	422-422	IV	2		
Oak View ES - ADA Group B-3	421-302-002	III	5		
Oakcliff ES - ADA Group C-3	421-303-013	111	1		
Oakcliff ES - Capital Renewal	423-422	IV	1		
Panola Way ES – ADA	125-422	IV	4		
William Buck Godfrey - Improvements	211-422	IV	4		
Panthersville Stadium – Survey	212-422	IV	4		
Panthersville Stadium - Turf/Track	213-422	IV	4		
Peachcrest ES Replacement	506-422	IV	5		
Pine Ridge ES - Capital Renewal	424-422	IV	3		
Pleasantdale ES Replacement	507-422	IV	2		
Program Contingency	999-422	IV	DCSD		
Radio Communications	630-422	IV	DCSD		
Rainbow ES - ADA Group B-3	421-302-003	III	4		
Rainbow ES - Capital Renewal	425-422	IV	4		
Redan ES - ADA - Capital Renewal	126-422	IV	3		
Redan HS – Supplemental	421-111-002	111	3		
Redan HS Renovation/Addition	513-422	IV	3		
Remediation Funds for Issues	399-422	IV	DCSD		
Reserve funds stadium repairs	299-422	IV	DCSD		
Robert Shaw ES - Capital Renewal	322-422	IV	2		
Rock Chapel ES - Capital Renewal Rockbridge ES - ADA Group A-3	323-422 421-301-023	IV 	3 3		
Rockbridge ES Replacement	508-422	IV	3		
Rowland ES – ADA	127-422	IV	5		
Safety/Security Upgrade - FY 2013	600-422	IV	DCSD		
Safety/Security Upgrade - FY 2014	610-422	IV	DCSD		
Sagamore Hills ES – ADA	128-422	IV	2		
Sagamore Hills ES - ADA Group D	421-304	111	2		
Salem MS - ADA Group E	421-305	111	4		
Salem MS - Capital Renewal Roofing	324-422	IV	4		
Sam Moss Service Center - Capital Renewal	325-422	IV	0		
School Buses	640-422	IV	DCSD		





Project Name	Project #	E-SPLOST III / IV	REGIONS	SPR	CPR
Sequoyah MS - ADA Restroom	129-422	IV	1		
Service Vehicles	620-422	IV	DCSD		
Shadow Rock ES - Code Requirements HVAC	426-422	IV	3		
Smoke Rise ES Replacement Snapfinger ES - ADA Group C-3	509-422 421-303-013	IV 	2 5		
Snapfinger ES - Capital Renewal	428-422	IV	5		
South Campus Facilities - Capital Renewal	326-422	IV	0		
Southwest DeKalb HS	002-422	IV	2		
Southwest DeKalb HS - Capital Renewal Plumbing	327-422	IV	4		
Southwest DeKalb HS - Capital Renewal Roofing	328-422	IV	2		
Southwest DeKalb HS Renovations	514-422	IV	4		
E-SPLOST AUDIT	901-422	IV	DCSD		
Stephenson HS - Capital Renewal Roofing	329-422	IV	3		
Stone Mill ES – ADA	130-422	IV	3		
Stone Mill ES – HVAC	421-140		3		
Stone Mountain ES - Capital Renewal	330-422	IV	3		
Stone Mountain ES – HVAC	421-135	III	3		
Stone Mountain HS - ADA A-3	421-301-023	111	3		
Stone Mountain HS – Capital	331-422	IV	3		
Stone Mountain HS – Capital	429-422	IV	3		
Stone Mountain HS Renovations – Capital	515-422	IV	3		
Stone Mountain MS – Capital	332-422	IV	3		
Stoneview ES - ADA	131-422	IV	4		
Technology Bond Repayment	720-422	IV	DCSD		
Technology Equipment	710-422	IV	DCSD		
Technology Infrastructure Refresh	700-422	IV	DCSD		
Toney ES - ADA	132-422	IV	5		
Towers HS - Capital Renewal Roofing	333-422	IV	5		
Towers HS Culinary Arts Lab	334-422	IV	5		
Tucker MS - Capital Renewal	335-422	IV	2		
Vanderlyn ES – ADA	133-422	IV	1		
Wadsworth - HVAC & Lighting	421-341-027	111	5		
Wadsworth ES - Capital Renewal	336-422	IV	5		
Warren Tech	003-422	IV	1		
Warren Tech – HVAC	421-129	111	1		





Project Name	Project #	E-SPLOST III / IV	REGIONS	SPR	CPR
Warren Technical School - Capital Renewal	337-422	IV	1		
Woodridge ES - Capital Renewal	430-422	IV	4		
Woodward ES – ADA	134-422	IV	1		

E-SPLOST IV Legend

Green Project is ahead of schedule or under budget

Amber Project is on schedule and at budget

Red Project is behind schedule or over budget

Grey Projects that are currently in close-out, inactive, non-construction, or are SPLOST III Projects

Notes

The program was on budget for the December '17 reporting period.





7. Completed Projects

Table 4: Close-Out Projects List							
		Periods Ending De					
SPLOST III / IV	Project Number	Project Name	Scope	Phase			
IV	100-422	Bob Mathis ES	Capital Rene wal	7. Close-Out			
IV	101-422	Briar Vista ES	Capital Rene wal	7. Close-Out			
IV	108-422	Eldridge Miller ES	Capital Rene wal	7. Close-Out			
IV	111-422	Hambrick ES	Capital Rene wal	7. Close-Out			
IV	112-422	HuntleyHills ES	Capital Rene wal	7. Close-Out			
IV	113-422	Idlewood ES	Capital Rene wal	7. Close-Out			
IV	115-422	Jolly ES	Capital Rene wal	7. Close-Out			
IV	117-422	Kingsley ES	Capital Rene wal	7. Close-Out			
IV	120-422	Meadowview ES	Capital Rene wal	7. Close-Out			
IV	123-422	MontgomeryES	Capital Rene wal	7. Close-Out			
IV	125-422	Panola WayES	Capital Rene wal	7. Close-Out			
IV	128-422	Sagamore Hills ES	Capital Rene wal	7. Close-Out			
IV	129-422	Sequoyah MS	Code Requirements	7. Close-Out			
IV	130-422	Stone MIIES	Capital Rene wal	7. Close-Out			
IV	131-422	Stone view ES	Capital Rene wal	7. Close-Out			
IV	132-422	Toney ES	Capital Rene wal	7. Close-Out			
IV	133-422	Vanderlyn ES	Capital Rene wal	7. Close-Out			
IV	134-422	Woodward ES	Capital Rene wal	7. Close-Out			
IV	203-422	Avondale Stadium	Stadium	7. Close-Out			
IV	208-422	North De Kalb Stadium	Stadium	7. Close-Out			
IV	301-422	Avondale MS	Capital Rene wal	7. Close-Out			
IV	302-422	Bouie ES	Capital Rene wal	7. Close-Out			
IV	303-422	Browns Mill ES	Capital Rene wal	7. Close-Out			
IV	310-422	Cross Keys HS	Capital Rene wal	7. Close-Out			
IV	312-422	Freedom MS	Capital Rene wal	7. Close-Out			
IV	313-422	Hightower ES	Capital Rene wal	7. Close-Out			
IV	316-422	MLK Jr. HS	Capital Rene wal	7. Close-Out			
IV	320-422	International Student Center	Capital Rene wal	7. Close-Out			
IV	323-422	Rock Chapel ES	Capital Rene wal	7. Close-Out			
IV	324-422	Salem MS	Capital Rene wal	7. Close-Out			
IV	327-422	South west DeKalb HS	Plumbing	7. Close-Out			
IV	328-422	South west DeKalb HS	Roofing	7. Close-Out			
IV	329-422	Stephenson HS	Roofing	7. Close-Out			
IV	330-422	Stone Mountain ES	HVAC, Roofing	7. Close-Out			





	Table 4: Close-Out Projects List Periods Ending December 31, 2017										
SPLOST III / IV	Project Number	Project Name	Scope	Phase							
IV	337-422	Warren Tech	Capital Rene wal	7. Close-Out							
IV	401-422	Avondale ES	Capital Rene wal	7. Close-Out							
IV	402-422	Briarlake ES	Capital Rene wal	7. Close-Out							
IV	405-422	Chesnut ES	Capital Rene wal	7. Close-Out							
IV	406-422	Clarkston HS	Capital Rene wal	7. Close-Out							
IV	408-422	DESA at Terry Mill	Capital Rene wal	7. Close-Out							
IV	409-422	DeKalb HS of Tech South	Capital Rene wal	7. Close-Out							
IV	410-422	Druid Hills HS	Capital Rene wal	7. Close-Out							
IV	411-422	East Campus	Capital Rene wal	7. Close-Out							
IV	413-422	Flat Rock ES	Capital Rene wal	7. Close-Out							
IV	414-422	Hawthome ES	Capital Rene wal	7. Close-Out							
IV	417-422	Kittredge ES	HVAC	7. Close-Out							
IV	421-422	Montclair ES	Code Requirements	7. Close-Out							
IV	422-422	Oak Grove ES	Capital Rene wal	7. Close-Out							
IV	425-422	Rainbow ES	Capital Rene wal	7. Close-Out							
IV	426-422	Shadow Rock ES	Capital Rene wal	7. Close-Out							
IV	504-422	Barack Obama ES	Replacement School	7. Close-Out							
IV	512-422	Henderson MS	Addition	7. Close-Out							
IV	513-422	Redan HS	Renovation	7. Close-Out							
IV	514-422	South west DeKalb HS	Renovation	7. Close-Out							
IV	620-422	Service Vehicles	Purchase of service vehicles	7. Close-Out							
IV	630-422	Radio Communications	FCC Compliance/GPS Equipment	7. Close-Out							
IV	001-422	MontgomeryES	Renovation	8. Completed							
IV	003-422	Warren Tech	HVAC Work	8. Completed							
IV	107-422	Dunaire ES	Capital Rene wal	8. Completed							
IV	121-422	Midvale ES	Capital Rene wal	8. Completed							
IV	200-422	Adams Stadium	Stadium	8. Completed							
IV	206-422	Halford Stadium	Stadium	8. Completed							
IV	211-422	William "Buck" Godfrey	Stadium	8. Completed							
IV	305-422	Chamblee MS	Capital Rene wal	8. Completed							
IV	315-422	Knollwood ES	Capital Rene wal	8. Completed							
IV	325-422	Sam Moss Center	Capital Rene wal	8. Completed							
IV	326-422	South Campus Facilities	Capital Rene wal	8. Completed							
IV	332-422	Stone Mountain MS	Capital Rene wal	8. Completed							



S

Table 4: Close-Out Projects List Periods Ending December 31, 2017									
SPLOST III / IV	Project Number	Project Name	Scope	Phase					
IV	333-422	Towers HS	Capital Rene wal	8. Completed					
IV	336-422	Wadsworth ES	Renovation	8. Completed					
IV	338-422	Dun woody HS	Hardware and Doors	8. Completed					
IV	403-422	Brockett ES	Capital Rene wal	8. Completed					
IV	407-422	Clifton ES	Code Requirements	8. Completed					
IV	412-422	Evansdale ES	Capital Rene wal	8. Completed					
IV	427-422	Druid Hills MS	Code Requirements	8. Completed					
IV	500-422	ES Prototype	Development	8. Completed					
IV	503-422	Fernbank ES	Replacement School	8. Completed					
IV	506-422	Peach crest ES	Replacement School	8. Completed					
IV	900-422	Chamblee HS	QSCB Lease Repay	8. Completed					
Ш	421-115-001	Cedar Grove HS	Supplemental	7. Close-Out					
Ш	421-127	MLKHS	Addition	7. Close-Out					
Ш	421-321-015E	Emergency Generators	Bulk purchase	7. Close-Out					
Ш	421-322-001	Bulk purchase	Bulk purch ase plumbing fixtures	7. Close-Out					
Ш	421-106-002	Cross Keys HS	Supplemental	8. Completed					
Ш	421-117	Chamblee HS	Replacement	8. Completed					
Ш	421-120-002	Dun woody HS	Supplemental	8. Completed					
Ш	421-128	Miller Grove HS	Addition	8. Completed					
Ш	421-129	Warren Tech	HVAC Work	8. Completed					
III	421-132-002	Knollwood ES	HVAC Work	8. Completed					
III	421-135	Stone Mountain ES	HVAC Work	8. Completed					
Ш	421-136	Hambrick ES	HVAC Work	8. Completed					
Ш	421-138	MontgomeryES	HVAC Work	8. Completed					
Ш	421-139	Indian Creek ES	HVAC Work	8. Completed					
Ш	421-140	Stone MILES	HVAC Work	8. Completed					
Ш	421-229	Columbia MS	Track Replacement	8. Completed					
Ш	421-230	Henderson MS	Track Replacement	8. Completed					
Ш	421-231	McNair MS	Track Replacement	8. Completed					
Ш	421-232	Peach tree MS	Track Replacement	8. Completed					
III	421-301-023	ADA Group A-3	ADA upgrades through out District	8. Completed					
III	421-302-023	ADA Group B-3	ADA upgrades throughout District	8. Completed					
III	421-303-012	ADA Group C-2	ADA upgrades throughout District	8. Completed					
III	421-303-013	ADA Group C-3	ADA upgrades throughout District	8. Completed					



Table 4: Close-Out Projects List Periods Ending December 31, 2017											
SPLOST III / IV Project Number Project Name Scope Pr											
Ш	421-304	ADA Group D	ADA upgrades through out District	8. Completed							
111	421-305	ADA Group E	ADA upgrades throughout District	8. Completed							
111	421-321-015F	Emergency Generators	Bulk purchase	8. Completed							
111	421-341-027	Wadsworth Magnet	Ceiling and Lighting	8. Completed							
Ш	421-341-028	Chapel Hill MS	Ceiling Tiles & Site Work	8. Completed							
Ш	421-341-039	Clifton ES-Ceiling Tiles	Renovation	8. Completed							
Ш	421-341-043	Allgood ES	Kitch en Renovation	8. Completed							



This Page Is Intentionally Left Blank





Capital Improvement Program MONTHLY STATUS REPORT

SECTION B. REGIONAL PROGRAM SUMMARY

- Regional Leadership and Cluster Distribution
- Regional Active Project Budgets
- Regional Summary Schedules



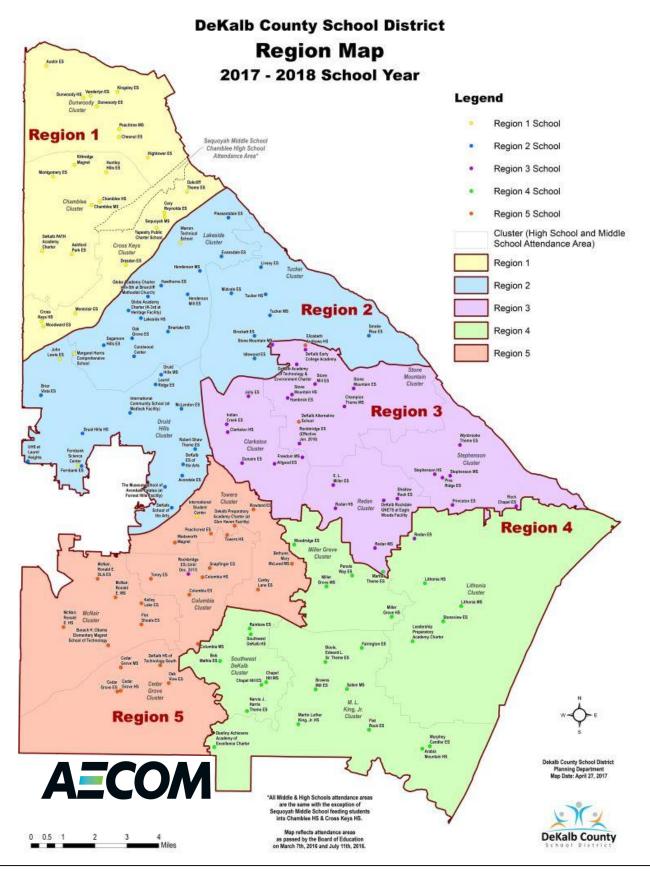
REGIONAL PROGRAM SUMMARIES OF ACTIVE PROJECTS

The Regional Summary is an importantfeature of this report. For each of the five regions of the district, this portion of the MSR is structured to give the reader a dashboard review of the active projects, including E-SPLOST III and IV funding information. For the purpose of this report, a project is considered "active" from the Early Start Date identified on the Master Program Schedule through the project's Early Finish Date, or project substantial completion. District-wide projects are also addressed here. For ease of use, the regions are color coded to correspond to the regional map inside the front cover of this MSR, with the color gray associated with the District-wide projects.

The sub-sections provide valuable information, specifically:

- Region-specific information on each of the Regions
- Regional budget summaries
- Regional map with school locations
- Regional summary schedule of regional activities

AECOM





B. REGIONAL PROGRAM SUMMARY

1. Regional Leadership and Cluster Distribution

R-1 Superintendent: Ms. Sherry Johnson

Office: (678) 676-1105 24 Schools – 20,461 Students

- Chamblee Cluster
- Cross Keys Cluster
- Dunwoody Cluster
- Non Cluster (5 schools)

R-2 Superintendent: Mr. Trenton Arnold

Office: (678) 676-2826 28 Schools – 21,779 Students

- Druid Hills Cluster
- Lakeside Cluster
- Tucker Cluster
- Non Cluster (4 schools)

R-3 Superintendent: Mrs. Rachel Zeigler

Office: (678) 676-0671 27 Schools – 22,174 Students

- Clarkston Cluster
- Redan Cluster
- Stephenson Cluster
- Stone Mountain Cluster
- Non Cluster (5 schools)

R-4 Superintendent: Dr. Triscilla Weaver

Office: (678) 676-2845 22 Schools – 21,079 Students

- Lithonia Cluster
- M.L. King Jr. Cluster
- Miller Grove Cluster
- Southwest DeKalb Cluster
- Non Cluster (4 schools)











R-5 Superintendent: Dr. Bernetta Jones

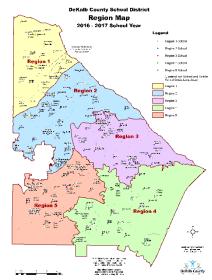
Office: (678) 676-2821 25 Schools – 16,308 Students

- Cedar Grove Cluster
- Columbia Cluster
- McNair Cluster
- Towers Cluster
- Non Cluster (3 schools)



DCSD Capital Program District Wide Projects DCSD Director of Design and Construction: Richard Boyd

Oversight of Multi-Regional Projects Office: (678) 676-1483







2. Regional Active Project Budgets

Periods Ending December 31, 2017	Current Active	Current	EXPENDITURES		
	Budget	Commitments –	to Date	% of Budget	
Region 1 Totals	\$93,364,804	\$14,178,795	\$11,893,211	13%	
Region 2 Totals	\$129,244,215	\$67,766,009	\$63,420,228	49 %	
Region 3 Totals	\$72,848,934	\$63,219,735	\$60,125,970	83%	
Region 4 Totals	\$58,836,857	\$41,325,675	\$34,454,325	59%	
Region 5 Totals	\$106,952,742	\$61,268,770	\$57,109,183	53%	
District-wide Totals	\$175,652,448	\$78,819,021	\$73,425,673	42%	
Regional Totals	\$636,900,000	\$326,578,005	\$300,428,590	50%	

3. Regional Summary Schedules

Activity Name	Start	Finish	2013 2014 2015 2016 2017 2018 2019 2020 Q1 Q2 Q3 Q4 Q Q2 Q3 Q4 Q1 Q2 Q3 Q4 Q1 Q2 Q3 Q4 Q1 Q2 Q3 Q4 Q Q2 Q3 Q4 Q1 Q2 Q3 Q2
Multiple Regions or No Region	01-Oct-12 A	23-Jul-18	
Region 1	15-Mar-13 A	05-Aug-19	v
Region 2	01-Oct-12 A	23-Jul-20	
Region 3	17-Dec-12 A	03-Jan-18	
Region 4	21-Nov-13 A	02-Apr-18	· · · · · · · · · · · · · · · · · · ·
Region 5	01-Oct-12 A	01-Oct-18	





Capital Improvement Program MONTHLY STATUS REPORT

SECTION C. E-SPLOST IV PROGRAM INFORMATION

- E-SPLOST IV Program Information
- E-SPLOST IV Funding, Obligations, and Expenditures
- E-SPLOST IV Funding Sources
- Glossary of Construction & CIP Teams



ATTACHMENTS

This section of the report includes the following appendices:

- E-SPLOST IV Program Information
- E-SPLOST IV Funding, Obligations, and Expenditures
- E-SPLOST IV Funding Sources
- Glossary of Construction & CIP Teams

C. E-SPLOST IV PROGRAM UPDATES

1. E-SPLOST IV Program Information

Program Information

Chart reflecting the current program, budget, schedule, and scope information.

**Please note that the program information table does not include projects with the phase Nonconstruction. Non-construction project phase covers projects across the entire District.

Funding, Obligations, and Expenditures

Values reflected in the table are per the data date for the months reporting period.

Funding Sources

Revenue data as reported by the Georgia Tax Center online at http://gtc.dor.ga.gov/.





This Page Intentionally Left Blank





E-SPLOST IV Program Information

Project Number	Project	РМ	Phase	Current Budget	Current Commitment	Paid To Date	Start Date	Finish Date	E-SPLOST IV Scope Description
200-422	Adams Stadium Improvements 200	Pergakis	Completed	\$2,306,280.00	\$2,119,753.72	\$1,929,256.40	06-Feb-15	20-Jul-16	Adams Stadium Improvements
201-422	Adams Stadium Improvements 201	No-PM	Ongoing	\$0.00	\$0.00		01-Sep-12	10-Sep-20	Adams Stadium - Stadiums: Survey
202-422	Adams Stadium Improvements 202	No-PM	Ongoing	\$0.00	\$0.00		05-Sep-12	09-Sep-20	Adams Stadium - Stadiums: Turf/Track/Fence
300-422	Allgood ES - Capital Renewal	Pergakis	Construction	\$1,178,606.00	\$1,028,728.84	\$1,053,969.76	05-Dec-13	11-Aug-16	"Allgood ES - Capital Renewal: HVAC,MEP,COOLING TOWER,ROOFING"
400-422	Ashford Park ES - Capital Renewal - Code Requirements	Pergakis	Construction-Procure	\$409,175.00	\$80,139.98	\$69,241.98	03-Apr-15	15-Mar-18	"Ashford Park ES - Capital Renewal - Code Requirements: HVAC,Kitchen Equipment"
501-422	Austin Elementary School Replacement	Atta	Construction	\$18,421,279.00	\$22,360,418.65	\$340,773.30	02-Apr-15	13-Feb-19	Austin ES Replacement
401-422	Avondale ES - Capital Renewal - Code Requirements	Atta	Closeout	\$1,788,917.00	\$1,049,212.00	\$976,526.65	15-Jul-14	08-Dec-17	"Avondale ES - Capital Renewal - Code Requirements: HVAC,MEP,WATER PIPING"
301-422	Avondale MS - Capital Renewal	Albanese	Closeout	\$29,003.00	\$1,950.00	\$1,365.01	01-Jan-14	04-Dec-17	Avondale MS - Capital Renewal: New Emergency Utility Shutoffs
203-422	Avondale Stadium Improvements 203	Pergakis	Closeout	\$2,306,280.00	\$2,180,423.00	\$1,947,698.85	06-Feb-15	11-Aug-17	Avondale Stadium Improvements
204-422	Avondale Stadium Improvements 204	No-PM	Ongoing	\$0.00	\$0.00		03-Sep-12	23-Mar-18	Avondale Stadium - Stadiums: Survey
205-422	Avondale Stadium Improvements 205	No-PM	Ongoing	\$0.00	\$0.00		04-Sep-12	23-Mar-18	Avondale Stadium - Stadiums: Turf/Track/Fence
504-422	Barack H. Obama Magnet School of Technology	Albanese	Closeout	\$23,030,768.00	\$22,507,687.70	\$22,418,027.17	25-Feb-13	20-Dec-16	Barack H. Obama Magnet School of Technology
100-422	Bob Mathis Elementary School ADA/Capital Renewal/Code Requirements	Fernandez	Closeout	\$1,135,233.00	\$848,890.82	\$743,360.37	28-Jul-14	24-Aug-17	"Bob Mathis ES - ADA - Capital Renewal - Code Requirements: Roofing,Restroom,HVAC"
302-422	Bouie ES - Capital Renewal	Albanese	Closeout	\$1,504,657.84	\$1,236,303.00	\$1,065,181.50	01-Feb-14	23-Aug-17	"Bouie ES - Capital Renewal: Emergency Gas Shutoff,HVAC,Roofing"
101-422	Briar Vista ES ADA/Capital Renewal/Code Requirements	Albanese	Closeout	\$1,567,353.00	\$1,444,094.00	\$1,402,675.88	01-Jan-14	31-Aug-17	"Briar Vista ES - ADA - Capital Renewal - Code Requirements: Restroom,Water Piping,HVAC"
402-422	Briarlake ES - Capital Renewal - Code Requirements	Albanese	Closeout	\$1,232,591.31	\$1,153,250.50	\$1,159,840.36	01-Jan-14	31-Aug-17	"Briarlake ES - Capital Renewal - Code Requirements: Water Piping,HVAC"
403-422	Brockett ES - Capital Renewal - Code Requirements	Albanese	Completed	\$2,016,803.00	\$1,565,266.53	\$1,388,343.91	01-Jan-14	29-Sep-16	"Brockett ES - Capital Renewal - Code Requirements: HVAC,Kitchen Equipment,Roofing,MEP,Lighting"
303-422	Browns Mill ES - Capital Renewal	Fernandez	Closeout	\$1,821,433.00	\$129,048.32	\$71,982.82	15-Jul-14	24-Aug-17	Browns Mill ES - Capital Renewal: HVAC,Roofing
102-422	Canby Lane Elementary School ADA/Capital Renewal/Code Requirements	Atta	Construction	\$3,746,439.60	\$3,480,800.15	\$2,403,283.15	01-Jan-14	12-Jan-18	"Canby Lane ES - ADA - Capital Renewal - Code Requirements: HVAC,Restroom,Kitchen Equipment,Roofing"
103-422	Cary Reynolds Elementary School ADA/Capital Renewal/Code Requirements	Pergakis	Construction	\$1,066,149.74	\$825,170.45	\$1,008,727.06	01-Feb-14	31-Jul-17	"Cary Reynolds ES - ADA - Capital Renewal - Code Requirements: HVAC,Restroom,Lighting,Electrical"

E-SPLOST IV Program Information

Project Number	Project	РМ	Phase	Current Budget	Current Commitment	Paid To Date	Start Date	Finish Date	E-SPLOST IV Scope Description
404-422	Cedar Grove HS - Capital Renewal - Code Requirements	Atta	Construction	\$912,569.00	\$890,000.73	\$46,923.73	01-Jan-14	13-Dec-17	Cedar Grove HS - Capital Renewal - Code Requirements: Water Piping
104-422	Cedar Grove Elementary School ADA/Capital Renewal/Code Requirements	Atta	Construction-Procure	\$3,547,476.61	\$261,704.00	\$217,494.00	02-Apr-15	16-Jan-19	Cedar Grove ES - ADA - Capital Renewal - Code Requirements
304-422	Cedar Grove MS - Capital Renewal	Atta	Construction	\$3,280,878.20	\$565,151.35	\$144,495.55	01-Jan-14	14-Aug-17	"Cedar Grove MS - Capital Renewal: HVAC,Plumbing"
900-422	Chamblee High School Replacement (QSCB Lease Repayment)	No-PM	Completed	\$54,992,632.00	\$0.00		01-Oct-12	31-Aug-16	Chamblee HS: Replacement
305-422	Chamblee MS - Capital Renewal	Channer	Completed	\$73,932.84	\$438.84	\$438.84	26-Jun-13	01-Jan-15	Chamblee MS - Capital Renewal: Electrical
306-422	Champion MS - Capital Renewal	Pergakis	Construction	\$641,131.00	\$534,053.16	\$385,508.72	15-Jul-14	16-Aug-17	"Champion MS - Capital Renewal: New Emergency Utility Shutoffs,HVAC"
307-422	Chapel Hill ES - Capital Renewal	Pergakis	Construction	\$1,340,418.68	\$1,274,359.89	\$1,273,117.02	01-Nov-13	03-Jan-18	"Chapel Hill ES - Capital Renewal: HVAC,Roofing"
105-422	Chapel Hill Middle School ADA/Capital Renewal	Minich	Construction-Procure	\$158,240.00	\$16,210.00	\$12,610.00	02-Apr-15	15-Mar-18	Chapel Hill MS - ADA - Capital Renewal: Restroom,Lighting,Water Piping
405-422	Chesnut ES - Capital Renewal - Code Requirements	Pergakis	Closeout	\$1,068,664.67	\$532,944.00	\$490,682.00	01-Feb-14	27-Jun-17	"Chesnut ES - Capital Renewal - Code Requirements: HVAC,Roofing"
406-422	Clarkston ES - Capital Renewal - Code Requirements	Pergakis	Closeout	\$1,090,024.16	\$1,044,570.00	\$991,902.01	15-Jul-14	25-Aug-17	Clarkston HS - Capital Renewal - Code Requirements: Roofing
407-422	Clifton ES - Capital Renewal - Code Requirements	Fernandez	Completed	\$45,203.45	\$49,090.45	\$49,090.45	01-Nov-13	31-Jul-14	Clifton ES - Capital Renewal - Code Requirements: Kitchen Equipment, HVAC SPLOST III Work Done
308-422	Columbia ES - Capital Renewal	Atta	Construction	\$1,029,719.54	\$984,701.00	\$17,495.00	01-Jan-14	19-Jan-18	"Columbia ES - Capital Renewal: HVAC,Roofing"
309-422	Columbia MS - Capital Renewal	Atta	Construction	\$35,934.00	\$2,900.00	\$2,064.80	02-Apr-15	28-Sep-17	Columbia MS - Capital Renewal: New Emergency Utility Shutoffs
510-422	Comprehensive Arts School at former Avondale MS	Minich	Design	\$9,377,167.00	\$590,609.31	\$232,064.31	15-Feb-14	05-Apr-19	Arts School at former Avondale MS: Replacement (DESA)
399-422	Contingency funds set aside to remediate	Wright	Ongoing	\$4,137,760.00	\$0.00				Remediation Funds For Issues Identified In Engineering Studies - Capital Renewal - 399-422
511-422	Coralwood Diagnostic Center Addition (Associated With Project 421-213)	Minich	Design	\$9,804,210.00	\$308,000.00		15-Jun-17	08-Oct-19	Coralwood Diagnostic Center Addition
310-422	Cross Keys HS - Capital Renewal	Fernandez	Closeout	\$1,386,250.00	\$952,931.66	\$919,619.14	15-Nov-13	31-Dec-15	"Cross Keys HS - Capital Renewal: Plumbing,Water Piping"
903-422	DCSD STAFF	Wright	Ongoing	\$8,966,187.00	\$1,376,686.16	\$922,771.86			DCSD Staff 903-422
408-422	DeKalb ES of the Arts at Terry Mill - Capital Renewal - Code Requirements	Pergakis	Closeout	\$277,485.00	\$160,685.30	\$128,510.30	15-Jul-14	09-Aug-17	"DeKalb ES of the Arts at Terry Mills - Capital Renewal - Code Requirements: HVAC,Electrical"

E-SPLOST IV Program Information

Project Number	Project	РМ	Phase	Current Budget	Current Commitment	Paid To Date	Start Date	Finish Date	E-SPLOST IV Scope Description
409-422	DeKalb HS of Technology South - Capital Renewal - Code Requirements	Channer	Closeout	\$519,698.00	\$545,400.00	\$441,965.00	01-Feb-14	04-Aug-17	DeKalb HS of Technology South - Capital Renewal - Code Requirements: Lighting
905-422	Demolition - Demolition	Channer	Construction	\$4,412,309.00	\$3,532,657.65	\$2,736,737.78			Demolition 905-422
137-422	DESA at Terry Mill Facility	No-PM	Ongoing	\$270.00	\$270.00	\$270.00	01-Oct-12	31-Aug-17	Terry Mill
311-422	Doraville Drivers Ed - Capital Renewal	Pergakis	Construction-Procure	\$85,175.00	\$48,227.60	\$19,759.32	28-Jan-14	03-Oct-17	Doraville Driver's ED - Capital Renewal: Roofing
106-422	Dresden Elementary School ADA/Capital Renewal	Pergakis	Construction-Procure	\$1,307,458.00	\$178,312.50	\$136,125.00	03-Apr-15	15-Mar-18	Dresden ES - ADA - Capital Renewal: HVAC,Restroom,Kitchen Equipment,Roofing,Lighting
410-422	Druid Hills HS - Capital Renewal - Code Requirements	Albanese	Closeout	\$747,298.00	\$340,836.97	\$322,544.44	01-Feb-14	31-Jul-17	"Druid Hills HS - Capital Renewal - Code Requirements: Plumbing,Water Piping"
410-422	Druid Hills HS - Capital Renewal - Code Requirements	Albanese	Closeout	\$747,298.00	\$340,836.97	\$322,544.44	03-Jun-19	31-Jan-22	"Druid Hills HS - Capital Renewal - Code Requirements: Plumbing,Water Piping"
427-422	Druid Hills MS - Code Requirements: Replace Grease Trap (Shamrock)	Albanese	Completed	\$41,570.00	\$38,474.00	\$38,474.00	01-Jan-14	12-Aug-16	Druid Hills MS - Code Requirements: Replace Grease Trap (Shamrock)
107-422	Dunaire Elementary School ADA/Capital Renewal/Code Requirements	Albanese	Completed	\$376,363.50	\$376,363.50	\$376,363.50	01-Feb-14	06-Jul-16	Dunaire ES - ADA - Capital Renewal - Code Requirements
338-422	Dunwoody HS Hardware And Doors	Channer	Completed	\$437,629.24	\$437,629.24	\$437,629.24	06-Feb-13	27-Oct-14	Dunwoody HS Hardware and Doors
502-422	Early Learning Center	No-PM	Planning	\$2,682,284.00	\$0.00				Early Learning Center 502-422
411-422	East Campus - Code Requirements	Pergakis	Closeout	\$99,461.00	\$90,269.00	\$90,269.00	15-Jul-14	20-Dec-16	East Campus - Code Requirements (Grease Trap)
108-422	Eldridge Miller Elementary School ADA/Capital Renewal/Code Requirement	Atta	Closeout	\$598,805.00	\$536,431.67	\$536,431.67	01-Jan-14	03-Oct-17	Eldridge Miller ES - ADA - Capital Renewal - Code Requirements: HVAC,Restroom,Water Piping
398-422	Engineering studies to determine causes and resolutions - Capital Renewal	Wright	Planning	\$996,406.00	\$0.00				Engineering Studies - Capital Renewal - 398-422
500-422	ES Prototype Development	Albanese	Completed	\$769,000.00	\$749,794.90	\$749,794.90			Elementary School Prototype Development 500-422
412-422	Evansdale ES - Capital Renewal - Code Requirements	Albanese	Completed	\$468,992.34	\$461,982.05	\$446,806.32	01-Feb-14	29-Jul-16	"Evansdale ES - Capital Renewal - Code Requirements: HVAC,MEP,Water Piping"
109-422	Fairington Elementary School ADA/Capital Renewal/Code Requirement	Minich	Construction-Procure	\$209,439.00	\$24,320.00	\$19,520.00	02-Apr-15	15-Mar-18	"Fairington ES - ADA - Capital Renewal - Code Requirements: Restroom,HVAC"
517-422	Feasibility Study (Non-Construction)	No-PM	Ongoing	\$500,000.00	\$0.00				Feasibilty Study
503-422	Fernbank Elementary School Replacement	Albanese	Completed	\$23,132,889.00	\$23,640,222.48	\$23,640,222.48	01-Feb-13	30-Nov-15	Fernbank ES Replacement

Project Number	Project	РМ	Phase	Current Budget	Current Commitment	Paid To Date	Start Date	Finish Date	E-SPLOST IV Scope Description
801-422	Fire/Sprinkler/Life Safety Improvements	No-PM	Ongoing	\$7,678,000.00	\$16,475.00	\$16,475.00			Fire/Sprinkler/Life Safety Improvements
413-422	Flat Rock ES - Capital Renewal - Code Requirements	Albanese	Closeout	\$912,645.00	\$818,783.00	\$81,351.11	01-Feb-14	16-Aug-17	Flat Rock ES - Capital Renewal - Code Requirements: MEP
110-422	Flat Shoals Elementary School ADA/Capital Renewal/Code Requirements	Atta	Construction	\$184,756.00	\$347,678.00	\$27,805.50	02-Apr-15	31-Aug-17	"Flat shoals ES - ADA - Capital Renewal - Code Requirements: HVAC,Restroom,"
312-422	Freedom MS - Capital Renewal	Atta	Planning	\$131,271.00	\$11,118.80	\$11,118.80	01-Jan-14	31-Aug-18	Freedom MS - Capital Renewal: New Emergency Utility Shutoffs
902-422	General Services	Wright	Ongoing	\$792,200.00	\$566,246.21	\$566,246.21			General Services 902-422
206-422	Hallford Stadium Improvements 206	Pergakis	Completed	\$2,318,189.00	\$2,060,746.00	\$2,027,516.50	06-Feb-15	19-Aug-16	Hallford Stadium Improvements
207-422	Hallford Stadium Improvements 207	No-PM	Ongoing	\$0.00	\$0.00		01-Aug-12	13-Apr-15	Hallford Stadium - Stadiums: Turf/Track/Fence
111-422	Hambrick Elementary School ADA/Capital Renewal/Code Requirements	Fernandez	Closeout	\$1,134,423.00	\$1,163,742.23	\$1,103,276.30	05-Dec-13	10-Aug-16	"Hambrick ES - ADA - Capital Renewal - Code Requirements: HVAC,Restroom,Water Piping,Lighting"
414-422	Hawthorne ES - Capital Renewal - Code Requirements	Albanese	Closeout	\$907,466.00	\$928,542.25	\$946,581.25	01-Jan-14	31-Aug-17	"Hawthorne ES - Capital Renewal - Code Requirements: HVAC,MEP,Water Piping"
512-422	Henderson Middle School Renovation/Addition	Albanese	Closeout	\$19,270,623.91	\$18,940,495.52	\$18,098,724.64	16-Jan-13	01-Aug-17	Henderson MS Renovation/Addition (Includes 416-422)
415-422	Henderson Mill ES - Capital Renewal - Code Requirements	Albanese	Construction-Procure	\$384,494.00	\$34,150.00	\$26,175.00	30-Mar-15	15-Mar-18	"Henderson Mill ES - Capital Renewal - Code Requirements: HVAC,Kitchen Equipment"
416-422	Henderson MS - Capital Renewal - Code Requirements	Albanese	Ongoing	\$0.00	\$0.00	\$4,577.24	06-Sep-12	10-Jun-20	Henderson MS - Capital Renewal - Code Requirements: Roofing
313-422	Hightower ES - Capital Renewal	Pergakis	Closeout	\$2,128,573.56	\$424,290.00	\$385,670.50	01-Feb-14	06-Jul-17	"Hightower ES - Capital Renewal: HVAC,MEP,Water Piping,Roofing"
112-422	Huntley Hills Elementary School ADA/Capital Renewal/Code Requirements	Pergakis	Closeout	\$1,119,945.03	\$706,358.45	\$660,941.95	01-Feb-14	26-Jun-17	"Huntley Hills ES - ADA - Capital Renewal - Code Requirements: HVAC,MEP,Restroom,Roofing"
113-422	Idlewood Elementary School ADA/Capital Renewal/Code Requirements	Atta	Closeout	\$1,991,457.00	\$1,834,588.32	\$1,182,613.82	15-Jul-14	08-Dec-17	"Idlewood ES - ADA - Capital Renewal - Code Requirements: HVAC,MEP,Restroom,Roofing"
114-422	Indian Creek Elementary School ADA/Capital Renewal/Code Requirements	Pergakis	Planning	\$2,241,969.30	\$613,845.64	\$580,716.64	05-Dec-13	08-Mar-18	"Indian Creek ES - ADA - Capital Renewal - Code Requirements: HVAC,Restroom,Roofing"
700-422	Infrastructure Refresh	Wright	Ongoing	\$8,200,000.00	\$7,147,272.27	\$7,101,244.98			Technology - Infrastructure Refresh - Digital Content Distribution 700-422
314-422	International Student Center - Capital	Pergakis	Planning	\$659,467.02	\$211,283.77	\$60,459.50	28-Jan-14	14-Feb-18	International Student Center - Capital Renewal: Roofing

Project Number	Project	РМ	Phase	Current Budget	Current Commitment	Paid To Date	Start Date	Finish Date	E-SPLOST IV Scope Description
	Renewal								
320-422	International Student Center at Midway - Capital Renewal	Channer	Closeout	\$575,744.00	\$526,957.60	\$493,146.05	01-Feb-14	17-Aug-17	"Midway ES - Capital Renewal: HVAC,Plumbing,Water Piping"
516-422	John R. Lewis Elementary School	No-PM	Ongoing	\$793,000.00	\$745,425.00	\$225,425.00			Elementary School Prototype Development (Two Schools)
115-422	Jolly Elementary School ADA/Capital Renewal/Code Requirements	Atta	Closeout	\$993,934.00	\$534,129.90	\$534,129.49	01-Jan-14	03-Oct-17	"Jolly ES - ADA - Capital Renewal - Code Requirements: HVAC,Restroom,Lighting,Water Piping"
116-422	Kelley Lake Elementary School ADA/Capital Renewal/Code Requirements	Atta	Construction	\$3,993,612.12	\$3,788,905.90	\$2,461,706.90	01-Jan-14	12-Jan-18	Kelley Lake ES - ADA - Capital Renewal - Code Requirements
117-422	Kingsley Elementary School ADA/Capital Renewal	Pergakis	Closeout	\$1,472,355.00	\$1,405,488.53	\$1,220,526.66	01-Feb-14	07-Jul-17	"Kingsley ES - ADA - Capital Renewal: HVAC,MEP,Restroom,Roof Complete"
417-422	Kittredge ES - Capital Renewal - Code Requirements	Pergakis	Closeout	\$160,074.00	\$191,752.90	\$109,299.75	28-Jan-14	02-Mar-17	Kittredge ES - Capital Renewal - Code Requirements: HVAC
315-422	Knollwood ES - Capital Renewal	Fernandez	Completed	\$121,887.08	\$121,887.08	\$121,887.08	01-Feb-14	31-Jul-14	"Knollwood ES - Capital Renewal: HVAC,Kitchen Equipment SPLOST III Work Done"
518-422	Land Purchase (Non-Construction)	No-PM	Ongoing	\$3,999,460.00	\$139,750.00	\$139,750.00			Land Purchase
118-422	Laurel Ridge Elementary School ADA/Capital Renewal/Code Requirements	Albanese	Construction-Procure	\$283,485.00	\$30,550.00	\$20,590.00	08-Apr-15	15-Mar-18	"Laurel Ridge ES - ADA - Capital Renewal - Code Requirements: HVAC,Restroom"
119-422	Lithonia Middle School ADA/Capital Renewal	Minich	Construction-Procure	\$238,623.00	\$23,210.00	\$17,510.00	02-Apr-15	15-Mar-18	"Lithonia MS - ADA - Capital Renewal: Roofing,Restroom"
418-422	Livsey ES - Capital Renewal - Code Requirements	Albanese	Construction-Procure	\$915,948.28	\$33,278.10	\$25,268.10	30-Mar-15	15-Mar-18	"Livsey ES - Capital Renewal - Code Requirements: Roofing,HVAC"
800-422	Local School Priority Requests (LSPR)	Wright	Ongoing	\$3,202,479.00	\$2,902,294.25	\$2,902,294.25			Master - Local School Priority Request (LSPR) 800-422
316-422	M. L. King Jr., HS - Capital Renewal	Atta	Planning	\$3,048,321.66	\$51,343.81	\$51,343.81	04-Mar-15	06-Nov-17	M.L. King, Jr., HS - Capital Renewal: HVAC, Roofing
317-422	Marbut ES - Capital Renewal	Albanese	Closeout	\$1,141,893.98	\$56,420.00	\$816,686.66	01-Feb-14	17-Aug-17	"Marbut ES - Capital Renewal: HVAC,Roofing,Electrical"
419-422	Margaret Harris Comprehensive School - Code Requirements	Pergakis	Construction-Procure	\$29,618.00	\$23,705.00	\$11,665.00	03-Apr-15	15-Mar-18	Margaret Harris Comprehensive School - Code Requirements: Replace Grease Trap
420-422	McLendon ES - Capital Renewal- Code Requirements	Albanese	Construction-Procure	\$160,074.00	\$16,850.00	\$13,250.00	08-Apr-15	15-Mar-18	McLendon ES - Capital Renewal - Code Requirements: HVAC
318-422	McNair HS - Capital Renewal	Atta	Construction	\$462,463.00	\$245,211.00	\$37,495.70	02-Apr-15	28-Sep-17	McNair HS Capital Renewal
505-422	McNair Middle School Replacement	Fernandez	Construction	\$37,292,213.00	\$13,621,134.50	\$569,344.95	16-Nov-15	11-Mar-19	McNair MS Replacement
120-422	Meadowview Elementary School ADA/Capital Renewal	Channer	Closeout	\$504,164.00	\$40,906.20	\$27,466.20	01-Feb-14	22-Mar-18	"Meadowview ES - ADA - Capital Renewal: HVAC,Roofing,Restroom"

Project Number	Project	РМ	Phase	Current Budget	Current Commitment	Paid To Date	Start Date	Finish Date	E-SPLOST IV Scope Description
319-422	Medlock ES - Capital Renewal	No-PM	Planning	\$103,440.00	\$0.00		16-Jan-14	27-Jun-17	Medlock ES - Capital Renewal: Plumbing
121-422	Midvale Elementary School ADA/Capital Renewal	Albanese	Completed	\$598,624.00	\$409,812.55	\$412,539.51	01-Feb-14	29-Jul-16	"Midvale ES - ADA - Capital Renewal: HVAC,Kitchen Equipment,Roofing,Restroom"
122-422	Miller Grove Middle School ADA/Capital Renewal	Channer	Construction	\$10,418,527.28	\$7,742,545.54	\$5,617,093.52	05-Dec-13	03-Jan-18	"Miller Grove MS - ADA - Capital Renewal: HVAC,MEP,Restroom,Roofing,Kitchen Equipment"
136-422	Modular Buildings & Parking Improvements (Non-Construction)	No-PM	Ongoing	\$2,681,000.00	\$1,934,688.00	\$1,934,688.00			Modular Buildings & Parking Improvements
421-422	Montclair ES - Capital Renewal- Code Requirements	Pergakis	Closeout	\$668,049.00	\$739,680.30	\$646,726.30	01-Feb-14	26-Jun-17	"Montclair ES - Capital Renewal - Code Requirements: HVAC,Water Piping Electrical"
001-422	Montgomery Elementary School (Associated With Project 421-138)	Fernandez	Completed	\$2,122,700.55	\$2,190,265.02	\$2,121,265.02	05-Apr-13	01-Aug-14	Montgomery ES (Associated With Project 421-138)
123-422	Montgomery Elementary School ADA/Capital Renewal	Fernandez	Closeout	\$1,598,413.43	\$1,559,211.95	\$711,782.00	15-Nov-13	21-Aug-17	"Montgomery ES - ADA - Capital Renewal: HVAC,Roofing,Restroom"
124-422	Murphey Candler Elementary School ADA/Capital Renewal	Minich	Construction-Procure	\$366,100.00	\$32,820.00	\$24,120.00	02-Apr-15	15-Mar-18	"Murphey Candler ES - ADA - Capital Renewal: HVAC,MEP,Restroom,Water Piping"
321-422	Narvie Harris ES - Capital Renewal	Minich	Construction-Procure	\$806,189.44	\$22,000.00	\$16,500.00	02-Apr-15	15-Mar-18	Narvie Harris ES - Capital Renewal: Roofing
208-422	North DeKalb Improvements 208	Pergakis	Closeout	\$2,306,280.00	\$2,039,905.28	\$1,799,432.50	06-Feb-15	17-Aug-17	North DeKalb Stadium Improvements
209-422	North DeKalb Improvements 209	No-PM	Ongoing	\$0.00	\$0.00		01-Jan-09	02-Sep-21	North DeKalb Stadium - Stadiums: Survey
210-422	North DeKalb Improvements 210	No-PM	Ongoing	\$0.00	\$0.00		01-Dec-10	13-Aug-21	North DeKalb Stadium - Stadiums: Turf/Track/Fence
422-422	Oak Grove ES - Capital Renewal- Code Requirements	Albanese	Closeout	\$1,283,559.48	\$757,687.68	\$847,407.79	01-Feb-14	15-Aug-17	Oak Grove ES - Capital Renewal - Code Requirements
423-422	Oakcliff ES - Capital Renewal- Code Requirements	Pergakis	Construction-Procure	\$1,100,170.42	\$93,569.00	\$50,039.00	03-Apr-15	15-Mar-18	"Oakcliff ES - Capital Renewal - Code Requirements: HVAC,Roofing,MEP"
125-422	Panola Way Elementary School ADA/Capital Renewal/Code Requirements	Fernandez	Closeout	\$2,975,534.00	\$199,434.15	\$112,675.35	15-Jul-14	24-Aug-17	Panola Way ES - ADA - Capital Renewal - Code Requirements
506-422	Peachcrest Elementary School Replacement	Atta	Completed	\$20,942,517.97	\$21,664,805.42	\$21,353,384.42	25-Feb-13	31-Jul-15	Peachcrest ES Replacement
424-422	Pine Ridge ES - Capital Renewal- Code Requirements	Fernandez	Design-Procurement	\$2,084,983.00	\$1,674,818.30	\$1,441,152.15	15-Jul-14	31-Aug-17	Pine Ridge ES - Capital Renewal - Code Requirements: HVAC,Roofing,Lighting
507-422	Pleasantdale Elementary School Replacement	Fernandez	Construction-Procure	\$20,421,279.00	\$629,090.35	\$261,440.35	30-Apr-15	08-Jan-19	Pleasantdale ES Replacement
904-422	Program Consultants	Wright	Ongoing	\$15,000,000.00	\$14,574,109.09	\$12,894,571.22			Program Consultants 904-422
630-422	Radio Communications - FCC Compliance & GPS Equipment	Wright	Closeout	\$1,580,752.00	\$1,580,681.11	\$1,580,681.11			Radio Communications - FCC Compliance & GPS Equipment 630-422

Project Number	Project	РМ	Phase	Current Budget	Current Commitment	Paid To Date	Start Date	Finish Date	E-SPLOST IV Scope Description
425-422	Rainbow ES - Capital Renewal- Code Requirements	Fernandez	Closeout	\$2,655,575.74	\$116,272.29	\$66,185.04	15-Jul-14	24-Aug-17	"Rainbow ES - Capital Renewal - Code Requirements: HVAC,Roofing,Electrical,Water Piping"
126-422	Redan Elementary School ADA/Capital Renewal	Fernandez	Construction	\$3,019,159.52	\$2,923,101.04	\$1,626,821.42	15-Jul-14	31-Aug-17	"Redan ES - ADA - Capital Renewal: HVAC,Roofing,Restroom,Kitchen Equipment,Cooling Tower"
513-422	Redan High School Renovation/Addition	Fernandez	Closeout	\$21,018,330.00	\$19,839,169.75	\$19,832,743.28	26-Mar-13	01-Feb-17	Redan HS Renovation/Addition
299-422	Reserve funds for repairs at stadiums as identified by the studies - Stadiums	Pergakis	Planning	(\$1,129,906.72)	\$263,510.59	\$263,510.59			Reserve funds for repairs at stadiums as identified by the studies - Stadiums
322-422	Robert Shaw ES - Capital Renewal	Atta	Closeout	\$2,853,070.02	\$2,694,188.00	\$2,507,092.00	15-Jul-14	28-Nov-17	"Robert Shaw ES - Capital Renewal: HVAC,MEP,Roofing"
323-422	Rock Chapel ES - Capital Renewal	Atta	Closeout	\$1,053,757.08	\$720,640.00	\$682,515.00	01-Jan-14	03-Oct-17	"Rock Chapel ES - Capital Renewal: HVAC,Roofing,Water Piping,Electrical"
508-422	Rockbridge Elementary School Replacement	Lemon	Construction	\$21,341,279.00	\$19,106,357.75	\$18,037,819.25	02-Apr-15	12-Dec-17	Rockbridge ES Replacement
127-422	Rowland Elementary School ADA/Capital Renewal	Atta	Construction	\$174,883.00	\$189,950.00	\$17,013.00	02-Apr-15	31-Aug-17	"Rowland ES - ADA - Capital Renewal: HVAC,Restroom"
600-422	Safety/Security System Upgrades FY 2013	Wright	Ongoing	\$1,375,471.00	\$1,375,470.82	\$1,375,470.82			Safety/Security Systems Upgrade - FY2013 600-422
610-422	Safety/Security System Upgrades FY 2014	Wright	Ongoing	\$936,842.00	\$917,248.42	\$917,248.42			Safety/Security Systems Upgrade - FY2014 610-422
128-422	Sagamore Hills Elementary School ADA/Capital Renewal	Atta	Closeout	\$1,345,949.00	\$1,261,323.50	\$1,225,152.10	15-Jul-14	28-Nov-17	"Sagamore Hills ES - ADA - Capital Renewal: HVAC,Restroom,Water Piping,Electrical"
324-422	Salem MS - Capital Renewal	Albanese	Closeout	\$1,169,276.42	\$659,587.00	\$580,375.18	01-Feb-14	12-Sep-17	Salem MS - Capital Renewal: Roofing
325-422	Sam Moss Service Center - Capital Renewal	Albanese	Completed	\$668,889.86	\$668,435.80	\$668,889.02	01-Jan-14	01-Mar-16	Sam Moss Service Center - Capital Renewal: Roofing
640-422	School Bus Purchase (3 rounds)	Wright	Ongoing	\$11,219,567.00	\$11,755,568.00	\$11,755,568.00			School Buses 640-422
129-422	Sequoyah Middle School ADA/Code Requirements	Pergakis	Closeout	\$529,593.00	\$273,282.00	\$245,152.50	28-Jan-14	04-Jan-17	Sequoyah MS - ADA - Code Requirements: Restroom
620-422	Service Vehicle Purchase (1 round)	Wright	Closeout	\$2,255,311.00	\$2,252,530.33	\$2,252,530.33			Service Vehicles 620-422
426-422	Shadow Rock ES - Capital Renewal- Code Requirements	Atta	Closeout	\$1,346,432.64	\$1,133,693.40	\$1,053,583.90	01-Jan-14	04-Oct-17	"Shadow Rock ES - Capital Renewal - Code Requirements: HVAC,Roofing"
509-422	Smoke Rise Elementary School Replacement	Channer	Design	\$18,421,279.00	\$960,036.65	\$396,739.40	30-Apr-15	22-Jun-20	Smoke Rise ES Replacement
428-422	Snapfinger ES - Capital Renewal - Code Requirements	Atta	Construction	\$160,074.00	\$178,795.00	\$23,380.90	02-Apr-15	28-Sep-17	Snapfinger ES - Capital Renewal - Code Requirements: HVAC

Project Number	Project	РМ	Phase	Current Budget	Current Commitment	Paid To Date	Start Date	Finish Date	E-SPLOST IV Scope Description
326-422	South Campus Facilities - Capital Renewal	Atta	Completed	\$0.00	\$0.00		01-Sep-12	29-Dec-18	South Campus Facilities - Capital Renewal: Roofing
002-422	Southwest DeKalb High School Addition	Fernandez	Design	\$21,822,452.00	\$18,661,302.38	\$18,629,639.89	15-Nov-12	08-Aug-14	Southwest DeKalb HS Addition
514-422	Southwest DeKalb High School Renovations (5100/5200 Halls)	Fernandez	Closeout	\$3,344,597.00	\$3,430,881.86	\$3,154,016.32	27-Jun-13	18-Sep-14	Southwest DeKalb HS Renovations
327-422	Southwest DeKalb HS - Capital Renewal Plumbing	Fernandez	Closeout	\$348,564.00	\$15,910.00	\$15,910.00	01-Apr-13	10-Aug-15	Southwest DeKalb HS - Capital Renewal: Plumbing
328-422	Southwest DeKalb HS - Capital Renewal Roof	Fernandez	Closeout	\$342,477.00	\$342,477.00	\$342,477.00	15-Nov-12	08-Aug-14	Southwest DeKalb HS - Capital Renewal: Roofing
901-422	SPLOST Audit	Wright	Ongoing	\$100,000.00	\$67,500.00	\$67,500.00			SPLOST Audit 901-422
999-422	SPLOST IV Program Contingency	Wright	Ongoing	\$28,740,737.50	\$0.00				Program Contingency 999-422
329-422	Stephenson HS - Capital Renewal	Atta	Closeout	\$2,922,324.00	\$2,426,040.00	\$2,050,488.00	01-Jan-14	03-Oct-17	Stephenson HS - Capital Renewal: Roofing
130-422	Stone Mill Elementary School ADA/Capital Renewal/Code Requirements	Pergakis	Closeout	\$1,168,300.60	\$1,146,166.00	\$1,137,519.67	05-Dec-13	30-Aug-16	Stone Mill ES - ADA - Capital Renewal - Code Requirements: HVAC,Roofing,Restroom,Electrical
330-422	Stone Mountain ES - Capital Renewal	Pergakis	Closeout	\$1,271,752.24	\$1,178,475.16	\$1,118,066.97	05-Dec-13	30-Nov-16	"Stone Mountain ES - Capital Renewal: HVAC,Roofing"
515-422	Stone Mountain High School Renovations	Fernandez	Construction	\$8,655,205.00	\$7,406,890.42	\$6,224,692.77	03-Mar-14	30-Mar-18	Stone Mountain HS Renovations
331-422	Stone Mountain HS - Capital Renewal	Fernandez	Ongoing	\$0.00	\$0.00		01-Aug-12	09-Oct-14	"Stone Mountain HS - Capital Renewal: New Emergency Utility Shutoffs,Water Piping (Included in 515)"
429-422	Stone Mountain HS - Capital Renewal - Code Requirements	Fernandez	Ongoing	\$0.00	\$0.00		04-Aug-12	16-Apr-15	Stone Mountain HS - Capital Renewal - Code Requirements (Included in 515-422)
332-422	Stone Mountain MS - Capital Renewal	Pergakis	Completed	\$40,500.00	\$39,814.99	\$39,500.00	15-Jul-14	16-Jun-16	Stone Mountain MS - Capital Renewal: New Emergency Utility Shutoffs
131-422	Stoneview Elementary School ADA/Capital Renewal	Albanese	Closeout	\$1,064,001.00	\$984,675.00	\$921,714.95	01-Feb-14	25-Aug-17	"Stoneview ES - ADA - Capital Renewal: HVAC,Restroom,Lighting,Electrical"
720-422	Technology Bond Re-payment	Wright	Ongoing	\$39,711,382.00	\$0.00				Technology Bond Repayment 720-422
710-422	Technology Equipment	Wright	Ongoing	\$26,052,207.00	\$25,023,164.46	\$25,023,164.46			Technology Equipment 710-422
132-422	Toney Elementary School ADA/Capital Renewal	Channer	Closeout	\$1,625,976.14	\$1,548,879.20	\$1,458,792.20	01-Feb-14	02-Aug-17	"Toney ES - ADA - Capital Renewal: HVAC,Roofing,Restroom"
333-422	Towers HS - Capital Renewal	Channer	Completed	\$1,872,124.98	\$1,872,124.98	\$1,872,124.98	01-Jan-14	18-Oct-15	Towers HS - Capital Renewal (Roofing)
334-422	Towers HS - Culinary Arts Lab	Channer	Construction	\$782,575.59	\$707,183.59	\$650,237.91	18-Feb-14	07-Aug-17	Towers HS Capital Renewal (Doors/Exteriors)
335-422	Tucker MS - Capital Renewal	No-PM	Planning	\$7,768.00	\$0.00		04-Sep-12	18-Jun-20	Tucker MS - Capital Renewal: New Emergency Utility Shutoffs

Project Number	Project	РМ	Phase	Current Budget	Current Commitment	Paid To Date	Start Date	Finish Date	E-SPLOST IV Scope Description
133-422	Vanderlyn Elementary School ADA/Capital Renewal	Pergakis	Closeout	\$454,812.00	\$411,601.00	\$352,901.20	28-Jan-14	30-Jun-17	Vanderlyn ES - ADA - Capital Renewal: HVAC,Kitchen Equipment, Restroom
336-422	Wadsworth ES - Capital Renewal	Fernandez	Completed	\$105,774.00	\$90,719.57	\$90,719.57	21-Nov-13	31-Jul-14	Wadsworth ES - Capital Renewal: HVAC School Closing
138-422	Warren Tech	No-PM	Ongoing	\$270.00	\$270.00	\$270.00	01-Oct-12	31-Dec-15	Warren Tech (Non-Construction)
003-422	Warren Tech Hvac (Associated With 421-129)	Fernandez	Completed	\$1,545,114.00	\$1,846,755.00	\$1,545,485.00	19-Apr-14	04-Sep-15	Warren Tech Hvac 003-422 (Associated With 421-129)
135-422	Warren Tech School Improvements	No-PM	Ongoing	\$1,500,000.00	\$713,001.04	\$713,001.04	01-Oct-12	31-Aug-17	Warren Tech School Improvements (Non-Construction)
337-422	Warren Technical School - Capital Renewal	Fernandez	Closeout	\$1,072,986.00	\$1,008,708.15	\$966,488.78	15-Nov-13	30-Nov-16	Warren Technical School - Capital Renewal: Roofing,Kitchen Equipment
211-422	William "Buck" Godfrey Stadium Improvements 211	Pergakis	Completed	\$2,306,280.00	\$2,252,451.56	\$2,035,058.11	06-Feb-15	20-Jul-16	William Buck Godfrey Stadium Improvements
212-422	William "Buck" Godfrey Stadium Improvements 212	No-PM	Ongoing	\$0.00	\$0.00		01-Sep-12	29-Dec-18	Panthersville Stadium - Stadiums: Survey
213-422	William "Buck" Godfrey Stadium Improvements 213	No-PM	Ongoing	\$0.00	\$0.00		01-Sep-12	29-Dec-18	Panthersville Stadium - Stadiums: Turf/Track/Fence
430-422	Woodridge ES - Capital Renewal - Code Requirements	Minich	Construction-Procure	\$135,392.00	\$13,820.00	\$10,820.00	02-Apr-15	15-Mar-18	Woodridge ES - Capital Renewal - Code Requirements: HVAC
134-422	Woodward Elementary School ADA/Capital Renewal/Code Requirements	Pergakis	Closeout	\$455,493.00	\$244,659.55	\$166,477.87	28-Jan-14	02-Jun-17	Woodward ES - ADA - Capital Renewal - Code Requirements: HVAC,Kitchen Equipment,Restroom,Roofing
Overall - T	otal			\$638,226,042.84	\$359,790,772.26	\$300,751,134.61			

E-SPLOST IV Funding Sources

050100	MONTH		SALES TA	AX			BO	ND		G	A DOE REIMBUR	SEMENT	·			TOTAL	FUNDING	
PERIOD	ENDING	Planned Actually Received		/ Received	Ratio (Total)	Planned		Actual		Projecte	Projected		tual	Interest	Planned		A	ctual
		Month Cumulative	Month	Cumulative	Planned/Actual	Month	Cumulative	Month	Cumulative	Month	Cumulative	Month	Cumulative	Earned	Month	Cumulative	Month	Cumulative
Y1M10	Apr-13	\$7,698,759 \$83,110,639	\$7,698,759	\$83,110,639	100%	\$0	\$38,000,000	\$0	\$38,000,000	\$0	\$0	\$0	\$0	\$1,056	\$7,698,759	\$121,110,639	\$7,699,815	\$121,598,210
Y1M11	May-13	\$7,857,346 \$90,967,985	\$7,857,346	\$90,967,985	100%	\$0	\$38,000,000	\$0	\$38,000,000	\$0	\$0	\$0	\$0	\$1,169	\$7,857,346	\$128,967,985	\$7,858,515	\$129,456,725
Y1M12	Jun-13	\$7,962,481 \$98,930,466	\$7,962,481	\$98,930,466	100%	\$0	\$38,000,000	\$0	\$38,000,000	\$0	\$0	\$0	\$0	\$0	\$7,962,481	\$136,930,466	\$7,962,481	\$137,419,206
Y2M1	Jul-13	\$7,841,876 \$106,772,342	\$7,841,876	\$106,772,342	100%	\$0	\$38,000,000	\$0	\$38,000,000	\$0	\$0	\$0	\$0	\$1,339	\$7,841,876	\$144,772,342	\$7,843,215	\$145,262,420
Y2M2	Aug-13	\$8,189,604 \$114,961,945	\$8,189,604	\$114,961,945	100%	\$0	\$38,000,000	\$0	\$38,000,000	\$0	\$0	\$0	\$0	\$2,252	\$8,189,604	\$152,961,945	\$8,191,855	\$153,454,276
Y2M3	Sep-13	\$8,045,489 \$123,007,434	\$8,045,489	\$123,007,434	100%	\$0	\$38,000,000	\$0	\$38,000,000	\$0	\$0	\$0	\$0	\$1,263	\$8,045,489	\$161,007,434	\$8,046,752	\$161,501,028
Y2M4	Oct-13	\$7,877,270 \$130,884,704	\$7,877,270	\$130,884,704	100%	\$0	\$38,000,000	\$0	\$38,000,000	\$0	\$0	\$0	\$0	\$1,315	\$7,877,270	\$168,884,704	\$7,878,585	\$169,379,612
Y2M5	Nov-13	\$7,861,645 \$138,746,349	\$7,882,368	\$138,767,072	100%	\$0	\$38,000,000	\$0	\$38,000,000	\$0	\$0	\$0	\$0	\$1,301	\$7,861,645	\$176,746,349	\$7,883,670	\$177,263,282
Y2M6	Dec-13	\$9,970,481 \$148,716,830	\$9,970,481	\$148,737,553	100%	\$0	\$38,000,000	\$0	\$38,000,000	\$0	\$0	\$0	\$0	\$1,373	\$9,970,481	\$186,716,830	\$9,971,853	\$187,235,135
Y2M7	Jan-14	\$7,743,311 \$156,460,140	\$7,743,302	\$156,480,854		\$0	\$38,000,000	\$0	\$38,000,000	\$0	\$0	\$0	\$0	\$1,407	\$7,743,311	\$194,460,140	\$7,744,709	\$194,979,844
Y3M10	Apr-15	\$7,698,759 \$281,653,654	\$8,454,802	\$283,500,101		\$0	\$38,000,000	\$0	\$38,000,000	\$2,929,901	\$13,596,938	\$2,929,901	\$12,558,697	\$1,058	\$10,628,660	\$333,250,592	\$11,385,761	\$334,574,071
Y3M11	May-15	\$7,857,346 \$289,511,000	\$8,592,475	\$292,092,575	101%	\$0	\$38,000,000	\$0	\$38,000,000	\$0	\$13,596,938	\$0	\$12,558,697	\$2,209	\$7,857,346	\$341,107,938	\$8,594,683	\$343,168,755
Y3M12	Jun-15	\$7,962,481 \$297,473,480	\$8,731,943		101%	\$0	\$38,000,000	\$0	\$38,000,000	\$1,069,797	\$14,666,735	\$1,069,797	\$13,628,494	\$0	\$9,032,278	\$350,140,216	\$9,801,740	\$352,970,495
Y4M1	Jul-15	\$7,841,876 \$305,315,356	\$8,683,681	\$309,508,199		\$0	\$38,000,000	\$0	\$38,000,000	\$236,330	\$14,903,065	\$236,330	\$13,864,823	\$1,143	\$8,078,206	\$358,218,421	\$8,921,153	\$361,891,648
Y4M2	Aug-15	\$8,189,604 \$313,504,960	\$8,842,983	\$318,351,182	102%	\$0	\$38,000,000	\$0	\$38,000,000	\$1,860	\$14,904,925	\$1,860	\$13,866,683	\$1,156	\$8,191,464	\$366,409,885	\$8,845,998	\$370,737,646
Y4M3	Sep-15	\$8,045,489 \$321,550,449	\$8,495,523	\$326,846,704	102%	\$0	\$38,000,000	\$0	\$38,000,000	50	\$14,904,925	\$0	\$13,866,683	\$1,122	\$8,045,489	\$374,455,374	\$8,496,644	\$379,234,290
Y4M4 Y4M5	Oct-15	\$7,877,270 \$329,427,719 \$7,738,672 \$337,166,390	\$7,381,598 \$8,544,440	\$334,228,303	101% 102%	\$0	\$38,000,000	\$0 \$0	\$38,000,000	\$1,135,319	\$16,040,243 \$17,175,562	\$1,118,677	\$14,985,360 \$14,985,360	\$1,165 \$1,142	\$9,012,588	\$383,467,962	\$8,501,441 \$8,545,582	\$387,735,731 \$396,281,313
Y4M5 Y4M6	Nov-15		\$0,544,440	\$342,772,743 \$352,926,918	102%	\$0 \$0	\$38,000,000 \$38,000,000		\$38,000,000 \$38,000,000	\$1,135,319 \$1,135,319		\$0 \$282,137		\$1,142	\$8,873,990	\$392,341,953 \$403,447,752	\$0,545,562	\$406,732,923
Y4M6 Y4M7	Dec-15	\$9,970,481 \$347,136,871 \$7,547,557 \$354,684,428	\$10,154,175 \$7,843,974	\$352,926,918		50 S0	\$38,000,000	\$0 \$0	\$38,000,000	\$1,135,319	\$18,310,881 \$19,446,200	\$282,137 \$1.331.664	\$15,267,497 \$16,599,162	\$15,298	\$11,105,799 \$8,682,876	\$403,447,752 \$412,130,628	\$9,208,725	\$406,732,923 \$415,941,647
Y4M8	Jan-16 Feb-16	\$7,992,681 \$362,677,109	\$8,072,454			\$0 \$0	\$38,000,000	50 \$0	\$38,000,000	\$1,135,319	\$20,581,518	\$650,057	\$10,599,102	\$39,563	\$9,127,999	\$421,258,627	\$8,762,074	\$424,703,721
Y4M9	Mar-16	\$8,223,949 \$370,901,058	\$9,060,905	\$377,904,251	102%	30 \$0	\$38,000,000	<u> </u>	\$38,000,000	\$1,135,319	\$21,716,837	\$1,438,114	\$18,687,332	\$42,411	\$9,359,268	\$430,617,895	\$10,541,430	\$435,245,151
Y4M10	Apr-16	\$7.698.759 \$378.599.817	\$8,312,868	\$386.217.118	102%	50 \$0	\$38,000,000	\$0 \$0	\$38,000,000	\$1,135,319	\$22.852.156	\$1,430,114	\$18,687,332	\$42,533	\$8.834.078	\$439,451,973	\$8,355,400	\$443,600,552
Y4M11	May-16	\$7,857,346 \$386,457,162	\$8,537,428	\$394,754,546	102%	\$0 \$0	\$38,000,000	\$0	\$38,000,000	\$1,135,319	\$23,987,475	\$0 \$0	\$18,687,332	\$95,185	\$8,992,664	\$448,444,637	\$8,632,613	\$452,233,165
Y4M12	Jun-16	\$7,962,481 \$394,419,643	\$8,747,157	\$403,501,703		\$0 \$0	\$38,000,000	\$0	\$38,000,000	\$1,135,319	\$25,122,794	\$2,160,760	\$20,848,092	\$00,100	\$9,097,800	\$457,542,437	\$10,907,917	\$463,141,081
Y5M1	Jul-16	\$7,841,876 \$402,261,519	\$8,695,390	\$412,197,093	102%	50	\$38,000,000	\$0	\$38,000,000	\$1,135,319	\$26,258,112	\$2,240,959	\$23,089,051	\$50,020	\$8,977,195	\$466,519,632	\$10,986,369	\$474,127,451
Y5M2	Aug-16	\$8,189,604 \$410,451,123	\$8,834,798	\$421,031,891		\$0	\$38,000,000	\$0	\$38,000,000	\$1,135,319	\$27,393,431	\$0	\$23,089,051	\$47,088	\$9,324,922	\$475,844,554	\$8,881,886	\$483,009,337
Y5M3	Sep-16	\$8,045,489 \$418,496,612	\$8,923,847	\$429,955,738	103%	\$0	\$38,000,000	\$0	\$38,000,000	\$1,135,319	\$28,528,750	\$0	\$23,089,051	\$42,768	\$9,180,808	\$485,025,362	\$8,966,615	\$491,975,952
Y5M4	Oct-16	\$7,877,270 \$426,373,882	\$8,636,628	\$438,592,367	103%	\$0	\$38,000,000	\$0	\$38,000,000	\$1,135,319	\$29,664,069	\$0	\$23,089,051	\$6,551	\$9,012,588	\$494,037,950	\$8,643,180	\$500,619,131
Y5M5	Nov-16	\$7,738,672 \$434,112,553	\$8,568,317	\$447,160,684	103%	\$0	\$38,000,000	\$0	\$38,000,000	\$1,135,319	\$30,799,387	\$0	\$23,089,051	\$1,281	\$8,873,990	\$502,911,941	\$8,569,599	\$509,188,730
Y5M6	Dec-16	\$9,970,481 \$444,083,034	\$10,460,392	\$457,621,076	103%	\$0	\$38,000,000	\$0	\$38,000,000	\$1,135,319	\$31,934,706	\$0	\$23,089,051	\$1,411	\$11,105,799	\$514,017,740	\$10,461,803	\$519,650,534
Y5M7	Jan-17	\$7,547,557 \$451,630,591	\$8,160,249	\$465,781,325	103%	\$0	\$38,000,000	\$0	\$38,000,000	\$1,135,319	\$33,070,025	\$0	\$23,089,051	\$6,350	\$8,682,876	\$522,700,616	\$8,166,599	\$527,817,132
Y5M8	Feb-17	\$7,992,681 \$459,623,272	\$8,126,706	\$473,908,031	103%	\$0	\$38,000,000	\$0	\$38,000,000	\$1,135,319	\$34,205,344	\$0	\$23,089,051	\$6,612	\$9,127,999	\$531,828,615	\$8,133,318	\$535,950,451
Y5M9	Mar-17	\$8,223,949 \$467,847,221	\$8,841,264	\$482,749,295	103%	\$0	\$38,000,000	\$0	\$38,000,000	\$1,135,319	\$35,340,663	\$0	\$23,089,051	\$24,994	\$9,359,268	\$541,187,883	\$8,866,258	\$544,816,708
Y5M10	Apr-17	\$7,698,759 \$475,545,980	\$8,512,329	\$491,261,624	103%	\$0	\$38,000,000	\$0	\$38,000,000	\$1,135,319	\$36,475,981	\$0	\$23,089,051	\$48,319	\$8,834,078	\$550,021,961	\$8,560,647	\$553,377,355
Y5M11	May-17	\$7,857,346 \$483,403,325	\$8,898,215	\$500,159,839	103%	\$0	\$38,000,000	\$0	\$38,000,000	\$1,135,319	\$37,611,300	\$0	\$23,089,051	\$0	\$8,992,664	\$559,014,625	\$8,898,215	\$562,275,570
Y5M12	Jun-17	\$7,962,481 \$491,365,806	\$8,896,972	\$509,056,811	104%	\$0	\$38,000,000	\$0	\$38,000,000	\$1,135,319	\$38,746,619	\$0	\$23,089,051	\$0	\$9,097,800	\$568,112,425	\$8,896,972	\$571,172,543
Y6M1	Jul-17	\$0 \$491,365,806	\$0	\$509,056,811	104%	\$0	\$38,000,000	\$0	\$38,000,000	\$1,135,319	\$39,881,938	\$0	\$23,089,051	\$0	\$1,135,319	\$569,247,744	\$0	\$571,172,543
Y6M2	Aug-17	\$0 \$491,365,806	\$0	- 1 1	104%	\$0	\$38,000,000	\$0	\$38,000,000	\$1,135,319	\$41,017,256	\$0	\$23,089,051	\$0	\$1,135,319	\$570,383,062	\$0	\$571,172,543
Y6M3	Sep-17	\$0 \$491,365,806	\$0	\$509,056,811	104%	\$0	\$38,000,000	\$0	\$38,000,000	\$1,135,319	\$42,152,575	\$6,457,060	\$29,546,111	\$0	\$1,135,319	\$571,518,381	\$6,457,060	\$577,629,602
Y6M4	Oct-17	\$0 \$491,365,806	\$0		104%	\$0	\$38,000,000	\$0	\$38,000,000	\$1,135,319	\$43,287,894	\$0	\$29,546,111	\$0	\$1,135,319	\$572,653,700	\$0	\$577,629,602
Y6M5	Nov-17	\$0 \$491,365,806	\$0	\$509,056,811	104%	\$0	\$38,000,000	\$0	\$38,000,000	\$1,135,319	\$44,423,213	\$0	\$29,546,111	\$0	\$1,135,319	\$573,789,019	\$0	\$577,629,602
TOTALS		\$491,365,806		\$509,056,811					\$38,000,000				\$29,546,111	\$1,026,681		\$573,789,019		\$577,629,602

Capital Improvement Program 2012-2017 Periods Ending December 31, 2017



PERIOD	MONTH			COMBINED FUI	NDING				EXPENDITURES (BASELINE)				
PENIOD	ENDING	Plann	ied	Actually	Received	Ratio (Total)	Baseline	Planned	Current	Planned	Actually Obligated	Ac	tual
		Month	Cumulative	Month	Cumulative	Planned/Actual	Month	Cumulative	Month	Cumulative	Cumulative	Month	Cumulative
Y1M1	Jul-12	\$8,500,087	\$8,500,087	\$8,500,087	\$8,500,087	n/a	\$252,574	\$252,574	\$0	\$0		\$8,977	\$8,977
Y1M2	Aug-12		\$16,777,866	\$8,277,796		100%	\$264,056	\$516,630	\$0	\$0		\$27,577	\$36,554
Y1M3	Sep-12	\$8,359,402	\$25,137,268	\$8,359,428		100%	\$2,303,321	\$2,819,951	\$0	\$0		\$82,980	\$119,534
Y1M4	Oct-12		\$33,252,217	\$8,115,020	\$33,252,330	100%	\$1,131,261	\$3,951,212	\$3,223,483	\$3,223,483	\$19,100,000	\$193,412	\$312,946
Y1M5	Nov-12		\$40,990,888	\$7,738,775	\$40,991,105	100%	\$2,313,261	\$6,264,473	\$1,250,000	\$4,473,483	\$19,100,000	\$167,316	\$480,262
Y1M6	Dec-12		\$51,086,195		\$51,570,076	101%	\$2,817,299	\$9,081,772	\$20,461,554	\$24,935,038	\$19,100,000	\$372,241	\$852,503
Y1M7	Jan-13		\$96,633,752		\$97,117,814	101%	\$5,905,462	\$14,987,234	\$1,403,501	\$26,338,539	\$19,100,000	\$1,098,295	\$1,950,799
Y1M8	Feb-13		\$105,041,818		\$105,527,360	100%	\$5,332,762	\$20,319,996	\$179,789	\$26,518,327	\$25,562,530	\$1,959,330	\$3,910,129
Y1M9	Mar-13		\$113,411,880		\$113,898,395	100%	\$6,471,157	\$26,791,153	\$7,417,071	\$33,935,398	\$27,003,743	\$1,373,413	\$5,283,542
Y1M10	Apr-13		\$121,110,639		\$121,598,210	100%	\$10,416,931	\$37,208,084	\$25,827	\$33,961,225	\$27,013,299	\$1,611,380	\$6,894,922
Y1M11	May-13		\$128,967,985		\$129,456,725	100%	\$11,569,602	\$48,777,686	\$2,714,057	\$36,675,282	\$27,013,299	\$3,365,682	\$10,260,604
Y1M12	Jun-13	\$7,962,481			\$137,419,206	100%	\$9,619,833	\$58,397,519	\$10,105,585	\$46,780,867	\$27,224,958	\$401,641	\$10,662,245
Y2M1	Jul-13		\$144,772,342		\$145,262,420	100%	\$9,907,759	\$68,305,278	\$9,060,571	\$55,841,438	\$27,224,958	\$2,307,582	\$12,969,827
Y2M2	Aug-13		\$152,961,945		\$153,454,276	100%	\$7,338,922	\$75,644,200	\$1,150,939	\$56,992,378	\$28,157,406	\$4,631,470	\$17,601,297
Y2M3	Sep-13	\$8,045,489			\$161,501,028	100%	\$6,169,474	\$81,813,674	\$11,682,049	\$68,674,427	\$29,626,987	\$4,544,655	\$22,145,952
Y3M5	Nov-14	\$10,501,336			\$280,426,406	100%		\$193,558,038		\$227,020,203	\$127,859,478	\$5,102,102	\$75,776,503
Y3M6	Dec-14	\$12,916,216			\$293,344,061	100%		\$206,875,209		\$231,904,206	\$136,731,088	\$6,518,269	\$82,294,772
Y3M7	Jan-15	\$10,396,552			\$304,340,983	100%		\$217,984,789		\$239,218,302	\$137,940,435	\$3,359,912	\$85,654,684
Y3M8	Feb-15	\$10,130,902 \$			\$314,811,059	100%		\$226,187,631		\$244,634,210	\$145,681,348	\$9,723,646	\$95,378,330
Y3M9	Mar-15		\$322,621,932		\$323,188,310	100%		\$232,695,440		\$251,418,328	\$164,747,547		\$100,113,966
Y3M10	Apr-15	\$10,628,660 \$			\$334,574,071	100%		\$239,474,562		\$252,315,366	\$169,225,244		\$110,660,259
Y3M11	May-15		\$341,107,938		\$343,168,755 \$350,070,405	101%		\$245,350,021 \$250,911,452		\$258,749,220	\$183,443,461		\$125,731,187
Y3M12	Jun-15		\$350,140,216		\$352,970,495	101%			and a start of the start of the start of the	\$265,458,547	\$185,289,827		\$125,815,303
Y4M1	Jul-15		\$358,218,421		\$361,891,648 \$370,737,646	<u>101%</u> 101%		\$262,503,255		\$270,924,668 \$289,686,241	\$190,369,578 \$191,360,798		\$128,936,743 \$138,529,548
Y4M2 Y4M3	Aug-15		\$366,409,885 \$374,455,374		\$379,234,290	101%		\$266,405,614 \$271,488,942		\$289,080,241 \$305,289,721	\$198,557,494		\$138,529,548 \$144,363,789
Y4M3	Sep-15 Oct-15		\$383,467,962		\$387,735,731	101%		\$277,007,231		\$306,467,442	\$207,804,941		\$153,206,279
Y4M4	Nov-15		\$392,341,953		\$396,281,313	101%		\$283,290,631		\$314,329,045	\$213,356,675		\$160,791,998
Y4M6	Dec-15	\$11,105,799			\$406,732,923	101%		\$291,052,508	the stand of the stand of the stands	\$320,043,707	\$216,531,765		\$167,647,321
Y4M7	Jan-16		\$412,130,628		\$415,941,647	101%		\$298,273,736		\$320,043,707	\$234,780,239		\$171,125,937
Y4M8	Feb-16	\$9,127,999			\$424,703,721	101%		\$304,063,714	the second state of the second state of the	\$320,043,707	\$240,238,325		\$176,581,511
Y4M9	Mar-16		\$430,617,895		\$435,245,151	101%		\$308,935,380	and the second second second second second	\$321,160,221	\$245,551,881		\$185,228,080
Y4M10	Apr-16		\$439,451,973		\$443,600,552	101%	and the second	\$313,252,216		\$321,441,573	\$250,218,074		\$195,036,214
Y4M11	May-16	\$8,992,664			\$452,233,165	101%		\$318,663,174		\$324,316,079	\$259,563,412		\$206,374,352
Y4M12	Jun-16		\$457,542,437		\$463,141,081	101%		\$323,989,144		\$328,110,922	\$281,123,129		\$207,350,501
Y5M1	Jul-16		\$466,519,632		\$474,127,451	102%		\$332,387,639		\$341,191,526	\$283,835,079		\$211,197,375
Y5M2	Aug-16		\$475,844,554		\$483,009,337	102%		\$336,950,665		\$344,050,587	\$291,307,936		\$221,755,035
Y5M3	Sep-16		\$485,025,362		\$491,975,952	101%		\$340,745,435	the second se	\$346,224,174	\$292,108,996		\$226,278,030
Y5M4	Oct-16		\$494,037,950		\$500,619,131	101%		\$344,990,512		\$346,281,463	\$292,489,729	\$8,279,777	\$234,557,807
Y5M5	Nov-16	\$8,873,990			\$509,188,730	101%		\$349,647,167	\$382,495	\$346,663,958	\$296,466,030		\$240,219,160
Y5M6	Dec-16	\$11,105,799			\$519,650,534	101%		\$355,774,679		\$349,616,400	\$301,575,809		\$244,167,262
Y5M7	Jan-17		\$522,700,616		\$527,817,132	101%		\$361,659,053		\$352,876,182	\$305,140,401		\$251,566,652
Y5M8	Feb-17		\$531,828,615		\$535,950,451	101%		\$367,117,064		\$411,279,699	\$323,593,946		\$258,516,023
Y5M9	Mar-17		\$541,187,883		\$544,816,708	101%		\$374,228,233		\$411,373,096	\$327,689,105		\$263,875,121
Y5M10	Apr-17		\$550,021,961		\$553,377,355	101%	\$5,618,177	\$379,846,410		\$411,373,096	\$336,454,133	\$24,851,988	\$288,727,109
Y5M11	May-17		\$559,014,625		\$562,275,570	101%		\$387,685,115		\$446,071,085	\$349,278,774		\$293,409,406
Y5M12	Jun-17		\$568,112,425		\$571,172,543	101%		\$394,021,946		\$449,492,594	\$361,271,747	and the second	\$302,411,927
Y6M1	Jul-17		\$569,247,744	\$0	\$571,172,543	100%	\$7,906,224	\$401,928,170		\$459,270,707	\$363,630,480	\$3,770,708	\$306,182,636
Y6M2	Aug-17		\$570,383,062		\$571,172,543	100%	\$9,027,519	\$410,955,689	\$18,175	\$459,288,882	\$368,282,060	\$24,292,922	\$330,475,558
Y6M3	Sep-17		\$571,518,381		\$571,172,543	100%	\$8,623,188	\$419,578,877	\$8,754,179	\$468,043,061	\$368,995,223		\$335,844,126
Y6M4	Oct-17		\$572,653,700		\$577,629,602	101%	\$8,706,994	\$428,285,871		\$468,258,987	\$391,202,036		\$340,609,347
Y6M5	Nov-17	\$1,135,319	\$573,789,019	\$0	\$577,629,602	101%	\$7,962,639	\$436,248,510	\$20,357	\$468,279,344	\$400,375,359	\$265,813	\$340,875,160
TOTALS		9	\$573,789,019		\$577,629,602		\$496,000,000			\$468,279,344	\$400,375,359		\$340,875,160

Capital Improvement Program 2012-2017 Periods Ending December 31, 2017



2. Glossary of Construction & CIP Terms

This section is located on the E-SPLOST Monthly Status Report section of the DeKalb County School District website.

http://www.dekalb.k12.ga.us/operations/monthly-status-report/



This page is intentionally left blank







Capital Improvement Program 2012 - 2017





DeKalb County Board of Education | 1701 Mountain Industrial Boulevard · Stone Mountain, GA 30083 P: 678.676.1200 | F: 678.676.0785

